

SCORE BY QUARTERS

| Team | 1st | 2nd | 3rd | 4th | Total |
|-------------|-----|-----|-----|-----|-------|
| North Texas | 7 | 14 | 14 | 0 | 35 |
| Tulsa | 7 | 14 | 0 | 7 | 28 |

SCORING SUMMARY

| Qtr | Time | Scoring Play | V-H |
|-----|-------|--|-------|
| 1st | 12:45 | TLS - #2 N.Rempert 40 yd pass from #11 K.Francis (#91 C.Meyer kick), 6-75, 02:15 | 0-7 |
| 1st | 07:07 | UNT - #8 D.Ward 10 yd pass from #4 C.Rogers (#99 N.Rauschenberg kick), 5-56, 02:27 | 7-7 |
| 2nd | 10:46 | UNT - #4 C.Rogers 41 yd rush (#99 N.Rauschenberg kick), 4-41, 00:22 | 14-7 |
| 2nd | 06:39 | TLS - #23 A.Watkins 36 yd rush (#91 C.Meyer kick), 2-43, 00:26 | 14-14 |
| 2nd | 01:38 | TLS - #15 C.Chester 14 yd pass from #11 K.Francis (#91 C.Meyer kick), 7-69, 02:39 | 14-21 |
| 2nd | 00:57 | UNT - #22 L.Sides 25 yd pass from #4 C.Rogers (#99 N.Rauschenberg kick), 5-90, 00:36 | 21-21 |
| 3rd | 13:08 | UNT - #15 J.Smart 59 yd pass from #4 C.Rogers (#99 N.Rauschenberg kick), 5-80, 01:46 | 28-21 |
| 3rd | 09:56 | UNT - #27 O.Adaway III 77 yd rush (#99 N.Rauschenberg kick), 3-86, 00:58 | 35-21 |
| 4th | 05:14 | TLS - #18 K.Benjamin 7 yd pass from #11 K.Francis (#91 C.Meyer kick), 10-99, 04:24 | 35-28 |

TIME DETAILS

Kickoff time: 02:02 PM End of Game: 05:22 PM Total elapsed: 03:19

OFFICIALS

Referee: Tim Rich Umpire: John Mitchell Linesman: Jordan Whittington Line judge: Colin Gaynor Back judge: Sean Woodson Field judge: DJ Hynes Side judge: JOhn Dostal Replay Official: Rick Jackson

WEATHER

Weather: Sunny 69 F Wind: North East 4 mph





NORTH TEXAS

| RUSHING | No. | Gain | Loss | Net | TD | Lg | Avg |
|------------------|-----|------|------|-----|----|----|------|
| Oscar Adaway III | 16 | 130 | 4 | 126 | 1 | 77 | 7.9 |
| Ayo Adeyi | 16 | 123 | 2 | 121 | 0 | 32 | 7.6 |
| Chandler Rogers | 14 | 88 | 32 | 56 | 1 | 41 | 4.0 |
| TEAM | 1 | 0 | 4 | -4 | 0 | 0 | -4.0 |
| Totals: | 47 | 341 | 42 | 299 | 2 | 77 | 6.4 |

| PASSING | | | C-A | -1 | Yds | TD | L | ong | Sack |
|------------------|-----|------|------|-----|-------|-----|----|-------|-------|
| Chandler Rogers | | | 19-3 | 1-0 | 294 | 3 | 1 | 59 | 5 |
| | Tot | als: | 19-3 | 1-0 | 294 | 3 | 1 | 59 | 5 |
| RECEIVING | | | TAR | No. | Yard | s Y | AC | TD | Long |
| Damon Ward | | | 4 | 3 | 41 | 1 | 5 | 1 | 18 |
| Oscar Adaway III | | | 3 | 3 | 26 | 3 | 33 | 0 | 14 |
| Trey Cleveland | | | 5 | 3 | 15 | | 4 | 0 | 8 |
| Ja'Mori Maclin | | | 6 | 2 | 61 | 3 | 88 | 0 | 49 |
| Blair Conwright | | | 4 | 2 | 40 | 1 | 2 | 0 | 32 |
| Landon Sides | | | 2 | 2 | 31 | | 2 | 1 | 25 |
| Roderic Burns | | | 3 | 2 | 18 | 1 | 1 | 0 | 14 |
| Jordan Smart | | | 1 | 1 | 59 | 3 | 35 | 1 | 59 |
| Ayo Adeyi | | | 2 | 1 | 3 | | 5 | 0 | 3 |
| Kaylon Horton | | | 1 | 0 | 0 | | 0 | 0 | 0 |
| | Tot | als: | 31 | 19 | 294 | 1 | 55 | 3 | 59 |
| PUNTING | | | No. | Yds | Avg | Lo | ng | In20 |) TB |
| Sawyer Evans | | | 5 | 208 | 41.6 | 5 | 3 | 3 | 0 |
| | Tot | als: | 5 | 208 | 41.6 | 5 | 3 | 3 | 0 |
| RETURNS | | Pun | t | | Kicko | ff | | Inter | cept |
| | No | Yds | s Lg | No | Yds | Lg | No | b Yd | s Lg |
| Roderic Burns | 1 | 9 | 9 | 0 | 0 | 0 | 0 | 0 | 0 |
| Kaylon Horton | 0 | 0 | 0 | 4 | 76 | 27 | 0 | 0 | 0 |
| Logan Wilson | 0 | 0 | 0 | 0 | 0 | 0 | 1 | 0 | 0 |
| Totals: | 1 | 9 | 9 | 4 | 76 | 27 | 1 | 0 | 0 |
| FIELD GOALS | • | | Qtr | T | ime | Di | st | R | esult |

| KICKOFFS | No. | Yard | s | Avg | тв | OB |
|-------------------|------|------|----|------|----|-------|
| Noah Rauschenberg | 6 | 390 | | 65.0 | 6 | 0 |
| ALL-PURPOSE | Rush | Rcv | KR | PR | IR | Total |
| Oscar Adaway III | 126 | 26 | 0 | 0 | 0 | 152 |
| Ayo Adeyi | 121 | 3 | 0 | 0 | 0 | 124 |
| Kaylon Horton | 0 | 0 | 76 | 0 | 0 | 76 |
| Ja'Mori Maclin | 0 | 61 | 0 | 0 | 0 | 61 |

FUMBLES

North Texas - Chandler Rogers 2-2, Ayo Adeyi 1-0

Tulsa - None

TULSA

| RUSHING | | No. | Gain | Loss | Net | TD | Lç | Avg |
|-----------------|---------|-----|-------|------|------|----|----|------|
| Anthony Watkins | | 21 | 119 | 4 | 115 | 1 | 36 | 5.5 |
| Bill Jackson | | 15 | 90 | 3 | 87 | 0 | 38 | 5.8 |
| Kamdyn Benjamin | | 1 | 8 | 0 | 8 | 0 | 8 | 8.0 |
| Jordan Ford | | 1 | 0 | 4 | -4 | 0 | 0 | -4.0 |
| Kirk Francis | | 5 | 0 | 23 | -23 | 0 | 0 | -4.6 |
| | Totals: | 43 | 217 | 34 | 183 | 1 | 38 | 4.3 |
| PASSING | | С | -A-I | Yds | TD | Lo | ng | Sack |
| Kirk Francis | | 17- | -34-1 | 251 | 3 | 4 | 0 | 3 |
| | Totals: | 17- | -34-1 | 251 | 3 | 4 | 0 | 3 |
| RECEIVING | | TA | R No. | Yard | s Y/ | AC | TD | Long |
| Kamdyn Benjamin | | 16 | 8 | 93 | 1 | 3 | 1 | 16 |
| Carl Chester | | 9 | 3 | 67 | | 9 | 1 | 37 |
| Nick Rempert | | 3 | 3 | 58 | | 5 | 1 | 40 |
| Malachai Jones | | 3 | 2 | 24 | |) | 0 | 16 |
| Bill Jackson | | 1 | 1 | 9 | | 6 | 0 | 9 |
| Braylin Presley | | 1 | 0 | 0 | | C | 0 | 0 |
| | Totals: | 33 | 17 | 251 | 3 | 3 | 3 | 40 |

| PUNTING | | | No. | Yds | Avg | Lo | ng | In20 | тв |
|--------------|-----|------|-----|-----|--------|----|----|--------|----|
| Angus Davies | | | 8 | 303 | 37.9 | 5 | 4 | 2 | 0 |
| | Tot | als: | 8 | 303 | 37.9 | 5 | 4 | 2 | 0 |
| RETURNS | | Pun | t | H | Kickof | f | I | nterce | pt |
| | No | Yds | Lg | No | Yds | Lg | No | Yds | Lg |
| Totals: | 0 | 0 | 0 | 0 | 0 | 0 | 0 | 0 | 0 |

| FIELD GOALS | Qtr | Tim | e I | Dist | Re | sult |
|-----------------|------|------|-----|------|-----|-------|
| Chase Meyer | 2nd | 13:2 | 5 | 47 | MIS | SED |
| KICKOFFS | No. | Yard | s | Avg | тв | OB |
| Michael Slaba | 5 | 295 | | 59.0 | 1 | 0 |
| ALL-PURPOSE | Rush | Rcv | KR | PR | IR | Total |
| Anthony Watkins | 115 | 0 | 0 | 0 | 0 | 115 |
| Kamdyn Benjamin | 8 | 93 | 0 | 0 | 0 | 101 |
| Bill Jackson | 87 | 9 | 0 | 0 | 0 | 96 |
| Carl Chester | 0 | 67 | 0 | 0 | 0 | 67 |





Points off Turnover

0

| FULL GAME | UNT | TLS |
|--------------------------------|---------|---------|
| FIRST DOWNS | 22 | 22 |
| Rushing | 12 | 7 |
| Passing | 10 | 14 |
| Penalty | 0 | 1 |
| NET YARDS RUSHING | 299 | 183 |
| Rushing Attempts | 47 | 43 |
| Average Per Rush | 6.4 | 4.3 |
| Rushing Touchdowns | 2 | 1 |
| Yards Gained Rushing | 341 | 217 |
| Yards Lost Rushing | 42 | 34 |
| NET YARDS PASSING | 294 | 251 |
| Completions-Attempts-Int | 19-31-0 | 17-34-1 |
| Average Per Attempt | 9.5 | 7.4 |
| Average Per Completion | 15.5 | 14.8 |
| Passing Touchdowns | 3 | 3 |
| TOTAL OFFENSE YARDS | 593 | 434 |
| Total offense plays | 78 | 77 |
| Average Gain Per Play | 7.6 | 5.6 |
| Fumbles: Number-Lost | 3-2 | 0-0 |
| Penalties: Number-Yards | 5-55 | 4-25 |
| PUNTS-YARDS | 5-208 | 8-303 |
| Average Yards Per Punt | 41.6 | 37.9 |
| Net Yards Per Punt | 41.6 | 36.8 |
| Inside 20 | 3 | 2 |
| 50+ Yards | 1 | - 1 |
| Touchbacks | 0 | 0 |
| Fair catch | 4 | 5 |
| KICKOFF-YARDS | 6-390 | 5-295 |
| Average Yards Per Kickoff | 65.0 | 59.0 |
| Net Yards Per Kickoff | 40 | 40.8 |
| Touchbacks | 6 | 1 |
| Fair Catch Yards | 0 | 0 |
| Punt returns: Number-Yards-TD | 1-9-0 | 0-0-0 |
| Average Per Return | 9.0 | 0.0 |
| Kickoff returns: Number-Yds-TD | 4-76-0 | 0-0-0 |
| Average Per Return | 19.0 | 0.0 |
| Interceptions: Number-Yds-TD | 1-0-0 | 0-0-0 |
| Fumble Returns: Number-Yds-TD | 0-0-0 | 0-0-0 |
| Miscellaneous Yards | 0 | 0 |
| Possession Time | 32:04 | 27:56 |
| 1st Quarter | 05:25 | 09:35 |
| 2nd Quarter | 07:52 | 07:08 |
| 3rd Quarter | 08:45 | 06:15 |
| 4th Quarter | 10:02 | 04:58 |
| Third-Down Conversions | 7-17 | 9-18 |
| Fourth-Down Conversions | 2-3 | 0-0 |
| Red-Zone Scores-Chances | 1-2 | 2-2 |
| Touchdowns | 1-2 | 2-2 |
| Field goals | 0-2 | 0-2 |
| Sacks By: Number-Yards | 3-21 | 5-32 |
| PAT Kicks | 5-5 | 4-4 |
| 2Pts Conversions | 0-0 | 0-0 |
| Field Goals | 0-0 | 0-1 |
| Pleid Goals | 0-0 | 0 |



0



FULL GAME NORTH TEXAS

| # | Name | | Solo | Ast | Total | Sacks-Yds | TFL-Yds | FF | FR-Yds | Int-Yds | BrUp | Blks | QBH |
|----|------------------|--------|------|-----|-------|-----------|---------|----|--------|---------|------|------|-----|
| 11 | Patrick Smith | | 7 | 3 | 10 | 0.0-0 | 0.0-0 | 0 | 0-0 | 0-0 | 0 | 0 | 0 |
| 44 | Mazin Richards | | 4 | 1 | 5 | 1.0-9 | 2.0-13 | 0 | 0-0 | 0-0 | 0 | 0 | 0 |
| 7 | Nick Nakwaasah | | 3 | 2 | 5 | 1.0-9 | 2.5-13 | 0 | 0-0 | 0-0 | 0 | 0 | 0 |
| 32 | Ethan Wesloski | | 3 | 2 | 5 | 1.0-3 | 2.0-6 | 0 | 0-0 | 0-0 | 0 | 0 | 0 |
| 5 | Ridge Texada | | 2 | 2 | 4 | 0.0-0 | 0.0-0 | 0 | 0-0 | 0-0 | 2 | 0 | 0 |
| 15 | Carson Kropp | | 2 | 2 | 4 | 0.0-0 | 0.0-0 | 0 | 0-0 | 0-0 | 0 | 0 | 0 |
| 19 | Jordan Brown | | 2 | 2 | 4 | 0.0-0 | 0.0-0 | 0 | 0-0 | 0-0 | 0 | 0 | 1 |
| 0 | Phil Hill | | 2 | 2 | 4 | 0.0-0 | 0.0-0 | 0 | 0-0 | 0-0 | 0 | 0 | 0 |
| 51 | Fatafehi Vailea | | 3 | 0 | 3 | 0.0-0 | 0.0-0 | 0 | 0-0 | 0-0 | 0 | 0 | 0 |
| 10 | Roderick Brown | | 1 | 2 | 3 | 0.0-0 | 0.0-0 | 0 | 0-0 | 0-0 | 0 | 0 | 0 |
| 16 | Evan Jackson | | 1 | 2 | 3 | 0.0-0 | 0.0-0 | 0 | 0-0 | 0-0 | 0 | 0 | 0 |
| 6 | Loronzo Thompson | | 2 | 0 | 2 | 0.0-0 | 0.0-0 | 0 | 0-0 | 0-0 | 0 | 0 | 0 |
| 8 | John Davis | | 2 | 0 | 2 | 0.0-0 | 0.0-0 | 0 | 0-0 | 0-0 | 0 | 0 | 0 |
| 13 | Brian Nelson II | | 1 | 1 | 2 | 0.0-0 | 0.0-0 | 0 | 0-0 | 0-0 | 3 | 0 | 0 |
| 96 | Vic Alobwede | | 0 | 2 | 2 | 0.0-0 | 0.5-2 | 0 | 0-0 | 0-0 | 0 | 0 | 0 |
| 45 | Kadren Johnson | | 0 | 2 | 2 | 0.0-0 | 0.0-0 | 0 | 0-0 | 0-0 | 0 | 0 | 0 |
| 94 | Marcus Moore | | 0 | 2 | 2 | 0.0-0 | 0.0-0 | 0 | 0-0 | 0-0 | 0 | 0 | 0 |
| 1 | Logan Wilson | | 0 | 2 | 2 | 0.0-0 | 0.0-0 | 0 | 0-0 | 1-0 | 0 | 0 | 0 |
| 18 | Dorian Morris | | 1 | 0 | 1 | 0.0-0 | 0.0-0 | 0 | 0-0 | 0-0 | 0 | 0 | 0 |
| 95 | Kortlin Rausaw | | 0 | 1 | 1 | 0.0-0 | 0.0-0 | 0 | 0-0 | 0-0 | 0 | 0 | 0 |
| | | Totals | 36 | 30 | 66 | 3.0-21 | 7.0-34 | 0 | 0-0 | 1-0 | 5 | 0 | 1 |

TULSA

| # | Name | | Solo | Ast | Total | Sacks-Yds | TFL-Yds | FF | FR-Yds | Int-Yds | BrUp | Blks | QBH |
|----|-----------------|---------------|------|-----|-------|-----------|---------|----|--------|---------|------|------|-----|
| 1 | Kendarin Ray | | 10 | 6 | 16 | 0.0-0 | 0.0-0 | 0 | 0-0 | 0-0 | 0 | 0 | 0 |
| 0 | Ben Kopenski | | 6 | 1 | 7 | 3.0-20 | 4.0-21 | 2 | 0-0 | 0-0 | 0 | 0 | 0 |
| 9 | Kanion Williams | | 4 | 2 | 6 | 0.0-0 | 0.0-0 | 0 | 0-0 | 0-0 | 1 | 0 | 0 |
| 24 | Julien Simon | | 3 | 3 | 6 | 1.0-7 | 1.0-7 | 0 | 0-0 | 0-0 | 0 | 0 | 0 |
| 39 | Dayne Hodge | | 3 | 3 | 6 | 0.0-0 | 0.0-0 | 0 | 0-0 | 0-0 | 0 | 0 | 0 |
| 40 | Mitchell Kulkin | | 1 | 5 | 6 | 0.5-2 | 0.5-2 | 0 | 1-0 | 0-0 | 0 | 0 | 0 |
| 25 | Jaise Oliver | | 2 | 3 | 5 | 0.0-0 | 0.0-0 | 0 | 0-0 | 0-0 | 0 | 0 | 0 |
| 41 | Dorian Hopkins | | 1 | 2 | 3 | 0.0-0 | 0.5-2 | 0 | 0-0 | 0-0 | 0 | 0 | 0 |
| 4 | Tyree Carlisle | | 1 | 2 | 3 | 0.0-0 | 0.0-0 | 0 | 0-0 | 0-0 | 0 | 0 | 0 |
| 8 | Coleton Smith | | 1 | 2 | 3 | 0.0-0 | 0.0-0 | 0 | 0-0 | 0-0 | 0 | 0 | 1 |
| 44 | Joseph Anderson | | 0 | 3 | 3 | 0.5-3 | 1.0-4 | 0 | 1-0 | 0-0 | 0 | 0 | 0 |
| 11 | Demarco Jones | | 2 | 0 | 2 | 0.0-0 | 0.0-0 | 0 | 0-0 | 0-0 | 0 | 0 | 0 |
| 99 | Everitt Rogers | | 1 | 1 | 2 | 0.0-0 | 1.0-2 | 0 | 0-0 | 0-0 | 0 | 0 | 0 |
| 7 | Xavier Lanier | | 1 | 1 | 2 | 0.0-0 | 0.0-0 | 0 | 0-0 | 0-0 | 0 | 0 | 0 |
| 23 | Canon Peters | | 1 | 0 | 1 | 0.0-0 | 0.0-0 | 0 | 0-0 | 0-0 | 0 | 0 | 0 |
| 48 | Owen Ostroski | | 0 | 1 | 1 | 0.0-0 | 0.0-0 | 0 | 0-0 | 0-0 | 0 | 0 | 0 |
| 13 | NuNu Campbell | | 0 | 1 | 1 | 0.0-0 | 0.0-0 | 0 | 0-0 | 0-0 | 0 | 0 | 0 |
| 97 | Brody Reese | | 0 | 1 | 1 | 0.0-0 | 0.0-0 | 0 | 0-0 | 0-0 | 0 | 0 | 0 |
| 32 | Vontroy Malone | | 0 | 1 | 1 | 0.0-0 | 0.0-0 | 0 | 0-0 | 0-0 | 0 | 0 | 0 |
| | | Fotals | 37 | 38 | 75 | 5.0-32 | 8.0-38 | 2 | 2-0 | 0-0 | 1 | 0 | 1 |





NORTH TEXAS

| Pos | ## | OFFENSE | Pos | ## | OFFENSE |
|---|---|---|--|--|--|
| WR | 2 | Burns, Roderic | QB | 11 | Francis, Kirk |
| QB | 4 | Rogers, Chandler | WR | 13 | Jones, Malachai |
| RB | 5 | Adeyi, Ayo | WR | 15 | Chester, Carl |
| OL | 64 | Duncan, Jett | WR | 18 | Benjamin, Kamdyn |
| OL | 65 | Blair, Gabe | RB | 23 | Watkins, Anthony |
| OL | 67 | Miner, Ethan | TE | 47 | Hall, Ethan |
| WR | 7 | Cleveland, Trey | OL | 51 | Li'o Marks, Tautai |
| OL | 71 | Asenuga, Leke | OL | 54 | Young Bear, Walter |
| OL | 77 | Moreka, Kaci | OL | 65 | Burnett, Reynard |
| TE | 88 | Kautai, Xzavior | OL | 77 | Bray, Bryce |
| WR | 9 | Maclin, Ja'Mori | OL | 79 | Simpson, Darrell |
| | | | | | |
| Pos | ## | DEFENSE | Pos | ## | DEFENSE |
| Pos DT | ## 10 | DEFENSE Brown, Roderick | Pos DE | ## 0 | DEFENSE Kopenski, Ben |
| | | | | | - |
| DT | 10 | Brown, Roderick | DE | 0 | Kopenski, Ben |
| DT DB | 10 11 | Brown, Roderick Smith, Patrick | DE DB | 0 1 | Kopenski, Ben Ray, Kendarin |
| DT DB LB | 10 11 15 | Brown, Roderick Smith, Patrick Kropp, Carson | DE DB CB | 0 1 13 | Kopenski, Ben Ray, Kendarin Campbell, NuNu |
| DT DB LB S | 10 11 15 16 | Brown, Roderick Smith, Patrick Kropp, Carson Jackson, Evan | DE DB CB LB | 0 1 13 24 | Kopenski, Ben Ray, Kendarin Campbell, NuNu Simon, Julien |
| DT DB LB S LB | 10 11 15 16 19 | Brown, Roderick Smith, Patrick Kropp, Carson Jackson, Evan Brown, Jordan | DE DB CB LB DB | 0 1 13 24 25 | Kopenski, Ben Ray, Kendarin Campbell, NuNu Simon, Julien Oliver, Jaise |
| DT DB LB S LB LB | 10 11 15 16 19 32 | Brown, Roderick Smith, Patrick Kropp, Carson Jackson, Evan Brown, Jordan Wesloski, Ethan | DE DB CB LB DB LB | 0 1 13 24 25 40 | Kopenski, Ben Ray, Kendarin Campbell, NuNu Simon, Julien Oliver, Jaise Kulkin, Mitchell |
| DT DB LB S LB LB LB DL | 10 11 15 16 19 32 44 | Brown, Roderick Smith, Patrick Kropp, Carson Jackson, Evan Brown, Jordan Wesloski, Ethan Richards, Mazin | DE DB CB LB DB LB DL | 0 1 13 24 25 40 44 | Kopenski, Ben Ray, Kendarin Campbell, NuNu Simon, Julien Oliver, Jaise Kulkin, Mitchell Anderson, Joseph |
| DT DB LB S LB LB DL DB | 10 11 15 16 19 32 44 5 | Brown, Roderick Smith, Patrick Kropp, Carson Jackson, Evan Brown, Jordan Wesloski, Ethan Richards, Mazin Texada, Ridge | DE DB CB LB DB LB DL DL | 0 1 13 24 25 40 44 48 | Kopenski, Ben Ray, Kendarin Campbell, NuNu Simon, Julien Oliver, Jaise Kulkin, Mitchell Anderson, Joseph Ostroski, Owen |

TULSA

North Texas

0-Hill, Phil, 0-Conwright, Blair, 1-Wilson, Logan, 1-Horton, Kaylon, 13-Nelson II, Brian, 14-Anderson, Jayven, 15-Smart, Jordan, 18-Morris, Dorian, 20-Guillory, Alphie, 22-Sides, Landon, 23-Linder, Bryce, 24-Brown, Chavez, 25-Lewis, Kollin, 27-Adaway III, Oscar, 34-Garnett, C.J., 36-Smith, Jaylen, 4-Williams, Dillion, 40-Ayers, Trent, 41-Evans, Sawyer, 42-Leota, Sifa, 45-Johnson, Kadren, 47-Hadley, J.P., 51-Vailea, Fatafehi, 54-Nwaiwu, Febechi, 60-Vaipulu, Paula, 74-Moore, Larry, 76-Magiya, Desmond, 79-Sampson, Howard, 8-Ward, Damon, 8-Davis, John, 81-Rocquemore, Richard, 84-Lee, Christian, 89-Wilson, West, 90-Roach, Kaghen, 94-Moore, Marcus, 95-Rausaw, Kortlin, 99-Rauschenberg, Noah

Tulsa

10-O'Keefe, Sean, 11-Jones, Demarco, 12-Burton, Donte, 18-Slaba, Michael, 2-Rempert, Nick, 20-Tempest, Grayson, 23-Peters, Canon, 26-Neilsen, Zach, 29-Davies, Angus, 3-Jackson, Bill, 32-Malone, Vontroy, 34-Wilson, Elijah, 39-Hodge, Dayne, 4-Carlisle, Tyree, 41-Hopkins, Dorian, 5-Presley, Braylin, 50-Strudwick, Connor, 50-Cantu, Gabe, 56-Farniok, Will, 57-Herbert, Kai-Leon, 57-Hamdan, Zaid, 6-Ford, Jordan, 72-Newhouse, Tai, 74-Jones, Jeremy, 8-Smith, Coleton, 80-Powers, Colby, 82-Vaughn, Connor, 85-Ortega, Austin, 88-Tryon, Bayne, 9-Kittleman, Stephen, 91-Meyer, Chase, 94-Lohrenz, Justin, 95-Jackson Jr., R.J., 97-Reese, Brody





NORTH TEXAS

| | | Driv | e Started | | | Drive En | Consumed | | | |
|--------------|--|---|---|---|--|---|--|--|---|--|
| Qtr | Spot | Time | Obt | ained | Spot | Time | How lost | PI - Yds | TOP | |
| 1st | UNT31 | 12:39 | Kid | ckoff | UNT41 | 10:59 | Punt | 4 - 10 | 01:40 | |
| | UNT44 | 09:34 | P | unt | TLS00 | 07:07 | *TOUCHDOWN | 5 - 56 | 02:27 | |
| | UNT39 | 05:16 | P | unt | UNT45 | 04:04 | Punt | 3 - 6 | 01:12 | |
| 2nd | UNT29 | 13:25 | FieldGo | alMissed | UNT34 | 12:10 | Punt | 3 - 5 | 01:15 | |
| | TLS41 | 11:08 | P | unt | TLS00 | 10:46 | *TOUCHDOWN | 4 - 41 | 00:22 | |
| | UNT31 | 10:08 | P | unt | UNT43 | 07:05 | Fumble | 6 - 12 | 03:03 | |
| | UNT35 | 06:33 | Kie | ckoff | TLS31 | 04:17 | Downs | 7 - 34 | 02:16 | |
| | UNT10 | 01:33 | Kie | ckoff | TLS00 | 00:57 | *TOUCHDOWN | 5 - 90 | 00:36 | |
| | UNT17 | 00:09 | P | unt | UNT23 | 00:00 | End of half | 1 - 6 | 00:09 | |
| 3rd | UNT20 | 14:54 | Kie | ckoff | TLS00 | 13:08 | *TOUCHDOWN | 5 - 80 | 01:46 | |
| | UNT14 | 10:54 | P | unt | TLS00 | 09:56 | *TOUCHDOWN | 3 - 86 | 00:58 | |
| | UNT21 | 08:11 | P | unt | TLS42 | 04:06 | Punt | 10 - 37 | 04:05 | |
| | UNT26 | 01:50 | P | unt | TLS21 | 13:24 | Fumble | 7 - 53 | 03:26 | |
| 4th | UNT27 | 12:50 | Inter | ception | UNT46 | 09:38 | Punt | 5 - 19 | 03:12 | |
| | UNT25 | 05:14 | Kid | ckoff | TLS47 | 00:00 | End of half | 10 - 28 | 05:14 | |
| as | | | Q1 | Q2 | Q3 | Q4 | H1 | H2 | Total | |
| ossession | | | 05:25 | 07:52 | 08:45 | 10:02 | 13:17 | 18:47 | 32:04 | |
| conversion | S | | 1-3 | 2-6 | 3-4 | 1-4 | 3-9 | 4-8 | 7-17 | |
| ield positio | n | | UNT38 | UNT30 | UNT20 | UNT26 | UNT33 | UNT22 | UNT29 | |
| conversion | S | | 0-0 | 1-2 | 0-0 | 1-1 | 1-2 | 1-1 | 2-3 | |
| 1 | 1st 2nd 3rd 4th cossession conversion ield positio | 1st UNT31 UNT44 UNT39 2nd UNT29 TLS41 UNT31 UNT35 UNT10 UNT17 3rd UNT20 UNT14 UNT21 UNT26 4th UNT25 | Qtr Spot Time 1st UNT31 12:39 UNT44 09:34 UNT39 05:16 2nd UNT29 13:25 TLS41 11:08 UNT35 06:33 UNT10 01:33 UNT17 00:09 3rd UNT20 14:54 UNT21 08:11 UNT26 01:50 4th UNT27 12:50 UNT25 05:14 | 1st UNT31 12:39 Kin 1st UNT31 12:39 Kin UNT44 09:34 P UNT39 05:16 P 2nd UNT29 13:25 FieldGo TLS41 11:08 P UNT31 10:08 P UNT35 06:33 Kin UNT35 06:33 Kin UNT35 06:33 Kin UNT10 01:33 Kin UNT10 01:33 Kin UNT11 00:09 P 3rd UNT20 14:54 Kin UNT21 08:11 P UNT26 01:50 P 4th UNT27 12:50 Interd UNT25 05:14 Kin Dessession 05:25 5 conversions 1-3 1-3 ield position UNT38 05:25 | Qtr Spot Time Obtained 1st UNT31 12:39 Kickoff UNT44 09:34 Punt UNT39 05:16 Punt 2nd UNT29 13:25 FieldGoalMissed TLS41 11:08 Punt UNT31 00:08 Punt UNT31 10:08 Punt UNT35 06:33 Kickoff UNT10 01:33 Kickoff UNT17 00:09 Punt 3rd UNT20 14:54 Kickoff UNT21 08:11 Punt UNT26 UNT25 05:14 Kickoff UNT25 05:14 Kickoff Sessession 05:25 07:52 conversions 1-3 2-6 ield position UNT38 UNT30 | Qtr Spot Time Obtained Spot 1st UNT31 12:39 Kickoff UNT41 UNT44 09:34 Punt TLS00 UNT39 05:16 Punt UNT45 2nd UNT29 13:25 FieldGoalMissed UNT34 TLS41 11:08 Punt TLS00 UNT43 UNT31 10:08 Punt UNT43 UNT35 06:33 Kickoff TLS31 UNT10 01:33 Kickoff TLS00 UNT17 00:09 Punt UNT23 3rd UNT20 14:54 Kickoff TLS00 UNT21 08:11 Punt TLS21 UNT26 01:50 Punt TLS21 4th UNT27 12:50 Interception UNT46 UNT25 05:14 Kickoff TLS47 | Qtr Spot Time Obtained Spot Time 1st UNT31 12:39 Kickoff UNT41 10:59 UNT44 09:34 Punt TLS00 07:07 UNT39 05:16 Punt UNT45 04:04 2nd UNT29 13:25 FieldGoalMissed UNT34 12:10 TLS41 11:08 Punt UNT43 07:05 UNT35 06:33 Kickoff TLS00 10:46 UNT31 10:08 Punt UNT43 07:05 UNT35 06:33 Kickoff TLS00 00:57 UNT10 01:33 Kickoff TLS00 00:57 UNT17 00:09 Punt UNT23 00:00 3rd UNT20 14:54 Kickoff TLS00 13:08 UNT14 10:54 Punt TLS00 09:56 UNT26 01:50 Punt TLS21 13:24 4th UNT25 05:14 </td <td>Otr Spot Time Obtained Spot Time How lost 1st UNT31 12:39 Kickoff UNT41 10:59 Punt UNT44 09:34 Punt TLS00 07:07 *TOUCHDOWN UNT39 05:16 Punt UNT45 04:04 Punt 2nd UNT29 13:25 FieldGoalMissed UNT34 12:10 Punt UNT31 10:08 Punt TLS00 10:46 *TOUCHDOWN UNT31 10:08 Punt UNT43 07:05 Fumble UNT35 06:33 Kickoff TLS01 00:057 *TOUCHDOWN UNT10 01:33 Kickoff TLS00 00:57 *TOUCHDOWN UNT17 00:09 Punt UNT23 00:00 End of half 3rd UNT20 14:54 Kickoff TLS00 13:08 *TOUCHDOWN UNT21 08:11 Punt TLS42 04:06 Punt UNT26</td> <td>Qtr Spot Time How lost PI - Yds 1st UNT31 12:39 Kickoff UNT41 10:59 Punt 4 - 10 UNT44 09:34 Punt TLS00 07:07 *TOUCHDOWN 5 - 56 UNT39 05:16 Punt UNT45 04:04 Punt 3 - 6 2nd UNT29 13:25 FieldGoalMissed UNT34 12:10 Punt 3 - 5 TLS41 11:08 Punt TLS00 10:46 *TOUCHDOWN 4 - 41 UNT35 06:33 Kickoff TLS01 01:46 *TOUCHDOWN 5 - 90 UNT10 01:33 Kickoff TLS00 00:57 *TOUCHDOWN 5 - 90 UNT17 00:09 Punt UNT23 00:00 End of half 1 - 6 3rd UNT20 14:54 Kickoff TLS00 13:08 *TOUCHDOWN 5 - 80 UNT21 08:11 Punt TLS21 13:24 Fumble 7 - 53 <!--</td--></td> | Otr Spot Time Obtained Spot Time How lost 1st UNT31 12:39 Kickoff UNT41 10:59 Punt UNT44 09:34 Punt TLS00 07:07 *TOUCHDOWN UNT39 05:16 Punt UNT45 04:04 Punt 2nd UNT29 13:25 FieldGoalMissed UNT34 12:10 Punt UNT31 10:08 Punt TLS00 10:46 *TOUCHDOWN UNT31 10:08 Punt UNT43 07:05 Fumble UNT35 06:33 Kickoff TLS01 00:057 *TOUCHDOWN UNT10 01:33 Kickoff TLS00 00:57 *TOUCHDOWN UNT17 00:09 Punt UNT23 00:00 End of half 3rd UNT20 14:54 Kickoff TLS00 13:08 *TOUCHDOWN UNT21 08:11 Punt TLS42 04:06 Punt UNT26 | Qtr Spot Time How lost PI - Yds 1st UNT31 12:39 Kickoff UNT41 10:59 Punt 4 - 10 UNT44 09:34 Punt TLS00 07:07 *TOUCHDOWN 5 - 56 UNT39 05:16 Punt UNT45 04:04 Punt 3 - 6 2nd UNT29 13:25 FieldGoalMissed UNT34 12:10 Punt 3 - 5 TLS41 11:08 Punt TLS00 10:46 *TOUCHDOWN 4 - 41 UNT35 06:33 Kickoff TLS01 01:46 *TOUCHDOWN 5 - 90 UNT10 01:33 Kickoff TLS00 00:57 *TOUCHDOWN 5 - 90 UNT17 00:09 Punt UNT23 00:00 End of half 1 - 6 3rd UNT20 14:54 Kickoff TLS00 13:08 *TOUCHDOWN 5 - 80 UNT21 08:11 Punt TLS21 13:24 Fumble 7 - 53 </td | |

TULSA

| | | | Drive Start | ed | | Drive I | Consumed | | | |
|------|-----|-------|-------------|----------|-------|---------|-------------------|----------|-------|--|
| Team | Qtr | Spot | Time | Obtained | Spot | Time | How lost | PI - Yds | TOP | |
| TLS | 1st | TLS25 | 15:00 | Kickoff | UNT00 | 12:45 | *TOUCHDOWN | 6 - 75 | 02:15 | |
| TLS | | TLS17 | 10:59 | Punt | TLS20 | 09:34 | Punt | 3 - 3 | 01:25 | |
| TLS | | TLS25 | 07:07 | Kickoff | TLS30 | 05:16 | Punt | 5 - 5 | 01:51 | |
| TLS | | TLS23 | 04:04 | Punt | UNT29 | 13:25 | Missed FG | 14 - 48 | 05:39 | |
| TLS | 2nd | TLS20 | 12:10 | Punt | TLS16 | 11:08 | Punt | 34 | 01:02 | |
| TLS | | TLS25 | 10:46 | Kickoff | TLS30 | 10:08 | Punt | 3 - 5 | 00:38 | |
| TLS | | UNT43 | 07:05 | Fumble | UNT00 | 06:39 | *TOUCHDOWN | 2 - 43 | 00:26 | |
| TLS | | TLS31 | 04:17 | Downs | UNT00 | 01:38 | *TOUCHDOWN | 7 - 69 | 02:39 | |
| TLS | | TLS25 | 00:57 | Kickoff | UNT47 | 00:09 | Punt | 6 - 28 | 00:48 | |
| TLS | 3rd | TLS25 | 13:08 | Kickoff | TLS50 | 10:54 | Punt | 5 - 25 | 02:14 | |
| TLS | | TLS25 | 09:56 | Kickoff | TLS41 | 08:11 | Punt | 6 - 16 | 01:45 | |
| TLS | | TLS07 | 04:06 | Punt | TLS20 | 01:50 | Punt | 6 - 13 | 02:16 | |
| TLS | 4th | TLS21 | 13:24 | Fumble | TLS25 | 12:50 | Interception | 2 - 4 | 00:34 | |
| TLS | | TLS01 | 09:38 | Punt | UNT00 | 05:14 | *TOUCHDOWN | 10 - 99 | 04:24 | |

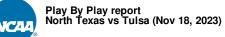
| Tulsa | Q1 | Q2 | Q3 | Q4 | H1 | H2 | Total |
|------------------------|-------|-------|-------|-------|-------|-------|-------|
| Time of possession | 09:35 | 07:08 | 06:15 | 04:58 | 16:43 | 11:13 | 27:56 |
| 3rd down conversions | 4-7 | 1-4 | 2-5 | 2-2 | 5-11 | 4-7 | 9-18 |
| Average field position | TLS23 | TLS32 | TLS19 | TLS11 | TLS28 | TLS16 | TLS23 |
| 4th down conversions | 0-0 | 0-0 | 0-0 | 0-0 | 0-0 | 0-0 | 0-0 |





| | ĺ | | Drive | Started | | Drive | Ended | Consumed | | |
|------|-----|-------|-------|-----------------|-------|-------|-------------------|----------|-------|--|
| Team | Qtr | Spot | Time | Obtained | Spot | Time | How lost | PI - Yds | TOP | |
| TLS | 1st | TLS25 | 15:00 | Kickoff | UNT00 | 12:45 | *TOUCHDOWN | 6 - 75 | 02:15 | |
| UNT | | UNT31 | 12:39 | Kickoff | UNT41 | 10:59 | Punt | 4 - 10 | 01:40 | |
| TLS | | TLS17 | 10:59 | Punt | TLS20 | 09:34 | Punt | 3 - 3 | 01:25 | |
| UNT | | UNT44 | 09:34 | Punt | TLS00 | 07:07 | *TOUCHDOWN | 5 - 56 | 02:27 | |
| TLS | | TLS25 | 07:07 | Kickoff | TLS30 | 05:16 | Punt | 5 - 5 | 01:51 | |
| UNT | | UNT39 | 05:16 | Punt | UNT45 | 04:04 | Punt | 3 - 6 | 01:12 | |
| TLS | | TLS23 | 04:04 | Punt | UNT29 | 13:25 | Missed FG | 14 - 48 | 05:39 | |
| UNT | 2nd | UNT29 | 13:25 | FieldGoalMissed | UNT34 | 12:10 | Punt | 3 - 5 | 01:15 | |
| TLS | | TLS20 | 12:10 | Punt | TLS16 | 11:08 | Punt | 34 | 01:02 | |
| UNT | | TLS41 | 11:08 | Punt | TLS00 | 10:46 | *TOUCHDOWN | 4 - 41 | 00:22 | |
| TLS | | TLS25 | 10:46 | Kickoff | TLS30 | 10:08 | Punt | 3 - 5 | 00:38 | |
| UNT | | UNT31 | 10:08 | Punt | UNT43 | 07:05 | Fumble | 6 - 12 | 03:03 | |
| TLS | | UNT43 | 07:05 | Fumble | UNT00 | 06:39 | *TOUCHDOWN | 2 - 43 | 00:26 | |
| UNT | | UNT35 | 06:33 | Kickoff | TLS31 | 04:17 | Downs | 7 - 34 | 02:16 | |
| TLS | | TLS31 | 04:17 | Downs | UNT00 | 01:38 | *TOUCHDOWN | 7 - 69 | 02:39 | |
| UNT | | UNT10 | 01:33 | Kickoff | TLS00 | 00:57 | *TOUCHDOWN | 5 - 90 | 00:36 | |
| TLS | | TLS25 | 00:57 | Kickoff | UNT47 | 00:09 | Punt | 6 - 28 | 00:48 | |
| UNT | | UNT17 | 00:09 | Punt | UNT23 | 00:00 | End of half | 1 - 6 | 00:09 | |
| UNT | 3rd | UNT20 | 14:54 | Kickoff | TLS00 | 13:08 | *TOUCHDOWN | 5 - 80 | 01:46 | |
| TLS | | TLS25 | 13:08 | Kickoff | TLS50 | 10:54 | Punt | 5 - 25 | 02:14 | |
| UNT | | UNT14 | 10:54 | Punt | TLS00 | 09:56 | *TOUCHDOWN | 3 - 86 | 00:58 | |
| TLS | | TLS25 | 09:56 | Kickoff | TLS41 | 08:11 | Punt | 6 - 16 | 01:45 | |
| UNT | | UNT21 | 08:11 | Punt | TLS42 | 04:06 | Punt | 10 - 37 | 04:05 | |
| TLS | | TLS07 | 04:06 | Punt | TLS20 | 01:50 | Punt | 6 - 13 | 02:16 | |
| UNT | | UNT26 | 01:50 | Punt | TLS21 | 13:24 | Fumble | 7 - 53 | 03:26 | |
| TLS | 4th | TLS21 | 13:24 | Fumble | TLS25 | 12:50 | Interception | 2 - 4 | 00:34 | |
| UNT | | UNT27 | 12:50 | Interception | UNT46 | 09:38 | Punt | 5 - 19 | 03:12 | |
| TLS | | TLS01 | 09:38 | Punt | UNT00 | 05:14 | *TOUCHDOWN | 10 - 99 | 04:24 | |
| UNT | | UNT25 | 05:14 | Kickoff | TLS47 | 00:00 | End of half | 10 - 28 | 05:14 | |





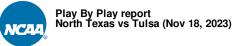
1st Quarter

North Texas wins toss and defers; TLS will receive; UNT will defend North end-zone.

| 740 | | (15:00) #99 N.Rauschenberg kickoff 65 yards to the TLS00, Touchback. | |
|-----------|------------------|---|----------|
| Tu | lsa drive s | tarts at 15:00 | |
| | | (14:59) No Huddle-Shotgun #23 A.Watkins rush middle for 5 yards gain to the TLS30 (#11 P.Smith). | |
| | | PENALTY TLS False Start (#15 C.Chester) 5 yards from TLS30 to TLS25. NO PLAY. | |
| | | (14:22) No Huddle-Shotgun #11 K.Francis pass complete short left to #18 K.Benjamin for 16 yards to the TLS41 (#6 | P1 |
| | | L.Thompson), out of bounds, 1ST DOWN. | |
| | 0 TLS41 | (14:09) No Huddle-Shotgun #23 A.Watkins rush left for 7 yards gain to the TLS48 (#6 L.Thompson). | |
| 2-3 | | (13:38) No Huddle-Shotgun #23 A.Watkins rush left for 2 yards gain to the TLS50 (#11 P.Smith; #96 V.Alobwede). | |
| 3-1 | TLS50 | (13:06) No Huddle-Shotgun #11 K.Francis pass complete short right to #2 N.Rempert for 10 yards to the UNT40, out of | P2 |
| | | bounds at UNT40, 1ST DOWN. | |
| 1-1 | 0 UNT40 | (12:50) No Huddle-Shotgun #11 K.Francis pass complete deep right to #2 N.Rempert for 40 yards to the UNT00 | P3 |
| | | TOUCHDOWN, clock 12:45, 1ST DOWN. | |
| | UNT03 | #91 C.Meyer kick attempt good (H: #9 S.Kittleman, LS: #85 A.Ortega). | |
| | | North Texas 0, Tulsa 7. | |
| | | 6 plays, 75 yards, 02:15 | |
| No | rth Toxoo | (12:45) #18 M.Slaba kickoff 61 yards to the UNT04 #1 K.Horton return 27 yards to the UNT31 (#24 J.Simon). | |
| | | drive starts at 12:39 (19:00) No Lluddle Chataur #5 A Adami such middle for 17 yerde gein to the LINT49 (#1 K Dav), 107 DOWN | D1 |
| | | (12:36) No Huddle-Shotgun #5 A.Adeyi rush middle for 17 yards gain to the UNT48 (#1 K.Ray), 1ST DOWN. | R1 |
| | | (12:19) No Huddle-Shotgun #5 A.Adeyi rush left for 0 yards to the UNT48 (#24 J.Simon). | |
| 2- | | (11:45) No Huddle-Shotgun #4 C.Rogers rush right for 2 yards gain to the UNT50 (#9 K.Williams). (11:27) No Huddle-Shotgun #4 C.Rogers sacked for loss of 9 yards to the UNT41 (#0 B.Kopenski). | |
| 3-0 | | (11:04) #41 S.Evans punt 42 yards to the TLS17 fair catch by #18 K.Benjamin at TLS17. | |
| 4- | / 011141 | (11.04) #41 3.Evans punt 42 yards to the 12317 fair catch by #16 K.benjannin at 12317. 4 plays, 10 yards, 01:40 | |
| Ти | lsa drive s | tarts at 10:59 | |
| | | (10:58) No Huddle-Shotgun #23 A.Watkins rush right for 3 yards gain to the TLS20 (#44 M.Richards). | |
| | 7 TLS20 | (10:35) No Huddle-Shotgun #23 A.Watkins rush middle for 5 yards gain to the TLS25 (#10 R.Brown). | |
| 3-2 | | | |
| 3-7 | | (09:46) No Huddle-Shotgun #11 K.Francis pass incomplete deep left to #18 K.Benjamin broken up by #13 B.Nelson II. | |
| 4-7 | | (09:39) #29 A.Davies punt 36 yards to the UNT44, out of bounds at UNT44. | |
| | | 3 plays, 3 vards, 01:25 | |
| No | rth Texas | drive starts at 09:34 | |
| 1-1 | 0 UNT44 | (09:33) No Huddle-Shotgun #27 O.Adaway III rush left for 3 yards loss to the UNT41 (#41 D.Hopkins; #44 J.Anderson). | |
| | | (09:04) No Huddle-Shotgun #4 C.Rogers pass complete short middle to #9 J.Maclin for 49 yards to the TLS10, End Of Play, | P2 |
| | | IST DOWN. | |
| | | (08:33) No Huddle-Shotgun #27 O.Adaway III rush middle for 3 yards gain to the TLS07 (#4 T.Carlisle; #41 D.Hopkins). | |
| | | PENALTY UNT False Start (#65 G.Blair) 5 yards from TLS07 to TLS12. NO PLAY. | |
| 2-0 | G TLS12 | (07:43) No Huddle-Shotgun #4 C.Rogers pass complete short right to #27 O.Adaway III for 2 yards to the TLS10, out of | |
| | | bounds at TLS10. | |
| 3-0 | G TLS10 | (07:11) No Huddle-Shotgun #4 C.Rogers pass complete short left to #8 D.Ward for 10 yards to the TLS00 TOUCHDOWN, | P3 |
| | | clock 07:07, 1ST DOWN. | |
| <u> </u> | TLS03 | #99 N.Rauschenberg kick attempt good (H: #41 S.Evans, LS: #47 J.Hadley). | |
| | | <u>North Texas 7, Tulsa 7.</u> 5 plays, 56 yards, 02:27 | |
| | | (07:07) #99 N.Rauschenberg kickoff 65 yards to the TLS00, Touchback. | |
| Tu | lsa drive s | tarts at 07:07 | |
| | | (07:06) No Huddle-Shotgun #3 B.Jackson rush right for 6 yards gain to the TLS31 (#5 R.Texada; #7 N.Nakwaasah). | |
| | | (06:44) No Huddle-Shotgun #3 B.Jackson rush middle for 5 yards gain to the TLS36 (#45 K.Johnson; #94 M.Moore), 1ST | R4 |
| - | 12001 | DOWN. | |
| 1-1 | 0 TLS36 | (06:10) No Huddle-Shotgun #23 A.Watkins rush right for 3 yards gain to the TLS39 (#15 C.Kropp). | |
| 2-7 | | (05:50) No Huddle-Shotgun #11 K.Francis sacked for loss of 9 yards to the TLS30 (#7 N.Nakwaasah). | |
| | 6 TLS30 | (05:29) No Huddle-Shotgun #11 K.Francis pass incomplete deep left to #18 K.Benjamin. | |
| 4-1 | 6 TLS30 | (05:24) #29 A.Davies punt 40 yards to the UNT30 #2 R.Burns return 9 yards to the UNT39, out of bounds at UNT39. | |
| | | 5 plays, 5 yards, 01:51 | |
| - | | drive starts at 05:16 | |
| | | (05:15) No Huddle-Shotgun #5 A.Adeyi rush middle for 2 yards loss to the UNT37 (#99 E.Rogers). | |
| | | (04:56) No Huddle-Shotgun #4 C.Rogers pass incomplete short right to #9 J.Maclin broken up by #9 K.Williams. | |
| | 2 UN137 | (04:50) No Huddle-Shotgun #4 C.Rogers rush middle for 8 yards gain to the UNT45 (#1 K.Ray; #48 O.Ostroski). | |
| 4-4 | UN145 | (04:09) #41 S.Evans punt 32 yards to the TLS23 fair catch by #13 M.Jones at TLS23. | |
| т | loo drive - | 3 plays, 6 yards, 01:12 | |
| | | | |
| | | (04:03) No Huddle-Shotgun #11 K.Francis sacked for loss of 3 yards to the TLS20 (#32 E.Wesloski). (03:38) No Huddle-Shotgun #3 B.Jackson rush middle for 12 yards gain to the TLS32 (#19 J.Brown). | |
| 2- 3-* | 3 TLS20 TLS32 | | R5 |
| | | (02:37) No Huddle-Shotgun #23 A.Walkins rush middle for 3 yards gain to the TLS35 (#32 E.Wesloski), TST DOWN. (02:37) No Huddle-Shotgun #11 K.Francis pass complete short right to #18 K.Benjamin for 12 yards to the TLS47 (#15 | R5 P6 |
| 1- | 0 12000 | C.Kropp; #13 B.Nelson II), 1ST DOWN. | 10 |
| 1_1 | 0 TI S47 | (02:17) No Huddle-Shotgun #23 A.Watkins rush middle for 5 yards gain to the UNT48 (#11 P.Smith; #16 E.Jackson). | |
| 2-5 | | (01:44) No Huddle-Shotgun #3 B.Jackson rush left for 3 yards gain to the UNT45 (#11 P.Smith, #16 E.Jackson). | |
| 3-2 | | (01:12) No Huddle-Shotgun #3 B.Jackson rush middle for 2 yards gain to the UNT43 (#19 J.Brown; #94 M.Moore), 1ST | R7 |
| 0.2 | | DOWN. | |
| 1-1 | 0 UNT43 | (00:39) No Huddle-Shotgun #11 K.Francis pass complete short right to #3 B.Jackson for 9 yards to the UNT34, out of | |
| • | | bounds at UNT34. | |
| <u> </u> | | (00:11) No Huddlo Shotaun #6 Ford rush right for 4 yards loss to the UNIT38 (#96 \/ Alebwode: #7 N Nakwaasah) | |

2-1 UNT34 (00:11) No Huddle-Shotgun #6 J.Ford rush right for 4 yards loss to the UNT38 (#96 V.Alobwede; #7 N.Nakwaasah).





| | | Time 1st Downs | | | | | Conve | ersions | | | |
|-------------|-------|----------------|---|---|---|---|-------|---------|---------|----------|-----------|
| Summary | Score | Poss | R | Р | Х | т | 3rd | 4td | Rushing | Passing | Penalties |
| North Texas | 7 | 05:25 | 1 | 2 | 0 | 3 | 1-3 | 0-0 | 8-16 | 3-4-0-61 | 1-5 |
| Tulsa | 7 | 09:35 | 3 | 4 | 0 | 7 | 3-5 | 0-0 | 16-45 | 5-7-0-87 | 2-10 |





| FIRST QUARTER | | | | | | | | | UNT | | | | TLS | 6 | |
|------------------------|---------|------|-----------------|------|------|----|------|-----------------|--------|------|-------|-----|-------|------|------|
| Score | | | | | | | | | 7 | | | | 7 | | |
| FIRST DOWNS | | | | | | | | | 3 | | | | 7 | | |
| RUSHES-YARDS (NE | Т) | | | | | | | | 8-16 | | | | 16-4 | 5 | |
| PASSING YDS (NET) | | | | | | | | | 61 | | | | 87 | | |
| Passes Cmp-Att-Int | | | | | | | | | 3-4-0 | | | | 5-7- | 0 | |
| TOTAL OFFENSE PL | AYS-YAF | RDS | | | | | | | 12-77 | | | | 23-13 | 32 | |
| Fumble Returns-Yards | | | | | | | | | 0-0 | | | | 0-0 | | |
| Punt Returns-Yards | | | | | | | | | 1-9 | | | | 0-0 | | |
| Kickoff Returns-Yards | | | | | | | | | 1-27 | | | | 0-0 | | |
| Interception Returns-Y | ards | | | | | | | | 0-0 | | | | 0-0 | | |
| Punts (Number-Avg) | | | | | | | | | 2-37.0 | | | | 2-38 | .0 | |
| Fumbles-Lost | | | | | | | | | 0-0 | | | | 0-0 | | |
| Penalties-Yards | | | | | | | | | 1-5 | | | | 2-1 |) | |
| Possession Time | | | | | | | | | 05:25 | | | | 09:3 | 5 | |
| Third-Down Conversior | าร | | | | | | | | 1 of 3 | | | | 3 of | 5 | |
| Fourth-Down Conversion | ons | | | | | | | | 0 of 0 | | | | 0 of | 0 | |
| Red-Zone Scores-Char | nces | | | | | | | | 1-1 | | | | 0-0 | | |
| | NO | RTH | TEXAS | | | | | | | TUL | SA | | | | |
| Rushing | No. | Gain | Loss | Net | TD | Lg | Avg | Rushing | No. | Gain | Loss | Net | TD | Lg | Avg |
| Ayo Adeyi | 3 | 17 | 2 | 15 | 0 | 17 | 5.0 | Anthony Watkins | 8 | 33 | 0 | 33 | 0 | 7 | 4.1 |
| Chandler Rogers | 3 | 10 | 9 | 1 | 0 | 8 | 0.3 | Bill Jackson | 5 | 28 | 0 | 28 | 0 | 12 | 5.6 |
| Oscar Adaway III | 2 | 3 | 3 | 0 | 0 | 3 | 0.0 | Jordan Ford | 1 | 0 | 4 | -4 | 0 | 0 | -4.0 |
| | | | | | | | | Kirk Francis | 2 | 0 | 12 | -12 | 0 | 0 | -6.0 |
| Passing | C-A-I | Y | ′ds T | DI | Long | | Sack | Passing | C-A- | I Y | ′ds 1 | D | Lon | g | Sack |
| Chandler Rogers | 3-4-0 | | 61 ⁻ | l | 49 | | 1 | Kirk Francis | 5-7-0 |) ; | 87 | 1 | 40 | | 2 |
| Receiving | TAR | No. | Yards | YAC | ; TD |) | Long | Receiving | TAR | No. | Yards | YA | AC | TD | Long |
| Ja'Mori Maclin | 2 | 1 | 49 | 38 | 0 | | 49 | Nick Rempert | 2 | 2 | 50 | Ę | 5 | 1 | 40 |
| Damon Ward | 1 | 1 | 10 | 5 | 1 | | 10 | Kamdyn Benjamin | 4 | 2 | 28 | 6 | 6 | 0 | 16 |
| Oscar Adaway III | 1 | 1 | 2 | 8 | 0 | | 2 | Bill Jackson | 1 | 1 | 9 | 6 | 6 | 0 | 9 |
| Punting | No. | Yds | Avg | Long | In | 20 | тв | Punting | No. | Yds | Avg | Lor | ng | In20 | тв |
| Sawyer Evans | 2 | 74 | 37.0 | 42 | | 1 | 0 | Angus Davies | 2 | 76 | 38.0 | 4(|) | 0 | 0 |
| Punt Returns | No. | | Yards | TC | כ | Lo | ong | Punt Returns | No. | | Yards | | TD | L | .ong |
| Roderic Burns | 1 | | 9 | 0 | | | 9 | | | | | | | | • |
| Kick Returns | No. | | Yards | T |) | Lo | ong | Kick Returns | No. | | Yards | | TD | L | ong |
| Kaylon Horton | 1 | | 27 | 0 | | | 27 | | | | | | | | |
| Tackles | UA-A | 1 | Total | Sa | acks | | TFL | Tackles | UA- | Α | Total | : | Sacks | 5 | TFL |
| Nick Nakwaasah | 1-2 | | 3 | | 1.0 | | 1.5 | Dorian Hopkins | 0-2 | | 2 | | 0.0 | | 0.5 |
| Patrick Smith | 1-2 | | 3 | | 0.0 | | 0.0 | Julien Simon | 2-0 | | 2 | | 0.0 | | 0.0 |
| Brian Nelson II | 1-1 | | 2 | | 0.0 | | 0.0 | Kendarin Ray | 1-1 | | 2 | | 0.0 | | 0.0 |
| Carson Kropp | 1-1 | | 2 | | 0.0 | | 0.0 | Ben Kopenski | 1-0 | | 1 | | 1.0 | | 1.0 |
| | | | | | | | | | | | | | | | V-H |
| Qtr Time Scoring F | riav | | | | | | | | | | | | | | |





2nd Quarter

| 3-5 | UNT38 | (14:59) No Huddle-Shotgun #11 K.Francis pass complete short left to #18 K.Benjamin for 7 yards to the UNT31, out of bounds at UNT31, 1ST DOWN. | P8 |
|-------|----------------|--|-----|
| 1-10 | UNT31 | (14:40) No Huddle-Shotgun #3 B.Jackson rush middle for 1 yard gain to the UNT30 (#51 F.Vailea). | |
| 2-9 | UNT30 | (14:18) No Huddle-Shotgun #11 K.Francis pass incomplete short right to #15 C.Chester. | |
| 3-9 | UNT30 | (14:12) No Huddle-Shotgun #3 B.Jackson rush right for 1 yard gain to the UNT29 (#44 M.Richards; #10 R.Brown). | |
| 4-8 | UN129 | (13:28) #91 C.Meyer field goal attempt from 47 yards NO GOOD (H: #9 S.Kittleman, LS: #85 A.Ortega), clock 13:25. 14 plays, 48 yards, 05:39 | |
| North | 1 Texas | drive starts at 13:25 | |
| | | (13:25) No Huddle-Shotgun #4 C.Rogers sacked for loss of 5 yards to the UNT24 (#44 J.Anderson, #40 M.Kulkin). | |
| | | (12:50) No Huddle-Shotgun #4 C.Rogers pass complete short right to #27 O.Adaway III for 10 yards to the UNT34 (#40 | |
| | | M.Kulkin; #7 X.Lanier). | |
| 3-5 | UNT34 | (12:18) No Huddle-Shotgun #4 C.Rogers pass incomplete short middle to #0 B.Conwright. | |
| 4-5 | UN134 | (12:15) #41 S.Evans punt 46 yards to the TLS20 fair catch by #13 M.Jones at TLS20. | |
| Tule | a driva e | 3 plays, 5 yards, 01:15 tarts at 12:10 | |
| | | (12:09) No Huddle-Shotgun #11 K.Francis pass incomplete deep right to #18 K.Benjamin. | |
| | TLS20 | (12:03) No Huddle-Shotgun #23 A.Watkins rush right for 4 yards loss to the TLS16 (#44 M.Richards). | |
| | | (11:17) No Huddle-Shotgun #11 K.Francis pass incomplete short right to #18 K.Benjamin broken up by #5 R.Texada. | |
| | | (11:14) #29 A.Davies punt 25 yards to the TLS41, out of bounds at TLS41. | |
| | - | 3 plays, -4 yards, 01:02 | |
| | | drive starts at 11:08 | |
| | TLS41 TLS41 | (11:07) No Huddle-Shotgun #4 C.Rogers pass incomplete short middle to #1 K.Horton. (11:04) No Huddle-Shotgun #4 C.Rogers pass incomplete short right to #5 A.Adeyi QB hurried by #8 C.Smith. | |
| | TLS41 | (10:58) No Huddle-Shotgun #4 C.Rogers pass incomplete short light to #9 J.Maclin. | |
| | TLS41 | (10:54) No Huddle-Shotgun #4 C.Rogers rush middle for 41 yards gain to the TLS00 TOUCHDOWN, clock 10:46, 1ST | R4 |
| | | DOWN. | |
| | TLS03 | #99 N.Rauschenberg kick attempt good (H: #41 S.Evans, LS: #47 J.Hadley). | |
| | | North Texas 14, Tulsa 7. | |
| | | 4 plays, 41 yards, 00:22 | |
| Tulo | a driva a | (10:46) #99 N.Rauschenberg kickoff 65 yards to the TLS00, Touchback. tarts at 10:46 | |
| | | (10:45) No Huddle-Shotgun #11 K.Francis pass incomplete short right to #15 C.Chester. | |
| | TLS25 | (10:40) No Huddle-Shotgun #3 B.Jackson rush left for 5 yards gain to the TLS30 (#45 K.Johnson; #16 E.Jackson). | |
| | TLS30 | (10:18) No Huddle-Shotgun #11 K.Francis pass incomplete short right to #13 M.Jones. | |
| | TLS30 | (10:15) #29 A.Davies punt 39 yards to the UNT31 fair catch by #2 R.Burns at UNT31. | |
| | _ | 3 plays, 5 yards, 00:38 | |
| | | drive starts at 10:08 | |
| | | (10:08) No Huddle-Shotgun #27 O.Adaway III rush middle for 1 yard loss to the UNT30 (#0 B.Kopenski). | |
| 2-11 | UN 130 | (09:37) No Huddle-Shotgun #4 C.Rogers pass complete deep left to #9 J.Maclin for 35 yards to the TLS35 (#1 K.Ray) PENALTY UNT Holding (#67 E.Miner) 10 yards from UNT30 to UNT20. NO PLAY. | |
| 2-21 | UNT20 | (09:05) No Huddle-Shotgun #4 C.Rogers rush middle for 9 yards gain to the UNT29, out of bounds at UNT29. | |
| | UNT29 | (08:24) No Huddle-Shotgun #4 C.Rogers pass complete deep left to #0 B.Conwright for 32 yards to the TLS39, End Of Play, | P5 |
| • · - | | 1ST DOWN. | |
| 1-10 | TLS39 | (07:57) No Huddle-Shotgun #4 C.Rogers pass complete short left to #9 J.Maclin for 10 yards to the TLS29 (#39 D.Hodge), | |
| | | out of bounds PENALTY UNT Pass Interference (#15 J.Smart) 15 yards from TLS39 to UNT46. NO PLAY. | |
| | | (07:36) No Huddle-Shotgun #27 O.Adaway III rush middle for 2 yards gain to the UNT48 (#1 K.Ray). | |
| 2-23 | UNT48 | (07:17) No Huddle-Shotgun #4 C.Rogers pass incomplete short right to #0 B.Conwright. | |
| 3-23 | UN I 48 | (07:13) No Huddle-Shotgun #4 C.Rogers sacked for loss of 5 yards to the UNT43 (#0 B.Kopenski), fumble by #4 C.Rogers recovered by TLS #44 J.Anderson at UNT43, End Of Play. | |
| | | 6 plays, 12 yards, 03:03 | |
| Tulsa | a drive s | tarts at 07:05 | |
| 1-10 | UNT43 | (07:04) No Huddle-Shotgun #23 A.Watkins rush middle for 7 yards gain to the UNT36 (#8 J.Davis). | |
| 2-3 | UNT36 | (06:44) No Huddle-Shotgun #23 A.Watkins rush right for 36 yards gain to the UNT00 TOUCHDOWN, clock 06:39, 1ST | R9 |
| | | DOWN. | |
| · | UN103 | #91 C.Meyer kick attempt good (H: #9 S.Kittleman, LS: #85 A.Ortega). | |
| | | <u>North Texas 14, Tulsa 14.</u> 2 plays, 43 yards, 00:26 | |
| | | (06:39) #18 M.Slaba kickoff 55 yards to the UNT10 #1 K.Horton return 25 yards to the UNT35 (#9 K.Williams). | |
| North | n Texas | drive starts at 06:33 | |
| | | (06:32) No Huddle-Shotgun #4 C.Rogers pass complete short right to #5 A.Adeyi for 3 yards to the UNT38 (#4 T.Carlisle), | |
| | | out of bounds. | |
| 2-7 | UNT38 | (06:09) No Huddle-Shotgun #5 A.Adeyi rush middle for 1 yard gain to the UNT39 (#24 J.Simon; #1 K.Ray). | |
| 3-6 | UNT39 | (05:26) No Huddle-Shotgun #5 A.Adeyi rush middle for 25 yards gain to the TLS36 (#1 K.Ray; #13 N.Campbell), 1ST | R6 |
| 1 10 | | DOWN. (05:05) No Lluddla Chataun #4.0 Degara neep incomplete short left to #0.1 Madin | |
| | TLS36 TLS36 | (05:05) No Huddle-Shotgun #4 C.Rogers pass incomplete short left to #9 J.Maclin. (05:00) No Huddle-Shotgun #4 C.Rogers pass complete short middle to #7 T.Cleveland for 5 yards to the TLS31 (#1 K.Ray; | |
| 2-10 | 12330 | #24 J.Simon). | |
| 3-5 | TLS31 | (04:26) No Huddle-Shotgun #4 C.Rogers pass incomplete deep right to #7 T.Cleveland. | |
| 4-5 | TLS31 | (04:23) No Huddle-Shotgun #4 C.Rogers pass incomplete deep left to #2 R.Burns. | |
| | | 7 plays, 34 yards, 02:16 | |
| | | tarts at 04:17 | |
| | | (04:16) No Huddle-Shotgun #23 A.Watkins rush middle for 1 yard gain to the TLS32 (#51 F.Vailea). | P10 |
| 2-9 | TLS32 | (03:55) No Huddle-Shotgun #11 K.Francis pass complete deep right to #15 C.Chester for 37 yards to the UNT31 (#11 P.Smith), out of bounds, 1ST DOWN. | FIU |
| | | | |

POWERED BY **genius sports**



| 2-2 |) UNT16 UNT14 | (03:29) No Huddle-Shotgun #18 K.Benjamin rush middle for 8 yards gain to the UNT23 (#19 J.Brown). (03:09) No Huddle-Shotgun #23 A.Watkins rush middle for 7 yards gain to the UNT16 (#44 M.Richards), 1ST DOWN. (02:51) No Huddle-Shotgun #23 A.Watkins rush right for 2 yards gain to the UNT14 (#0 P.Hill; #19 J.Brown), out of bounds. (02:23) No Huddle-Shotgun #3 B.Jackson rush middle for 0 yards to the UNT14 (#11 P.Smith). (01:41) No Huddle-Shotgun #11 K.Francis pass complete short right to #15 C.Chester for 14 yards to the UNT00 | R11 P12 |
|------|------------------|---|--------------|
| 00 | 01111 | TOUCHDOWN, clock 01:38, 1ST DOWN. | ••= |
| | UNT03 | #91 C.Meyer kick attempt good (H: #9 S.Kittleman, LS: #85 A.Ortega). | |
| | | North Texas 14, Tulsa 21. | |
| | | 7 plays, 69 yards, 02:39 | |
| | | #18 M.Slaba kickoff 54 yards to the UNT11 #1 K.Horton return 10 yards to the UNT21 (#10 S.O'Keefe) PENALTY UNT | |
| Nor | h Toxoo | Illegal Block in Back (#23 B.Linder) 10 yards from UNT20 to UNT10. drive starts at 01:33 | |
| | | No Huddle-Shotgun #4 C.Rogers rush right for 7 yards gain to the UNT17 (#1 K.Ray). | |
| 2-3 | | No Huddle-Shotgun #4 C.Rogers pass complete short middle to #8 D.Ward for 18 yards to the UNT35 (#7 X.Lanier), 1ST | P7 |
| 20 | 011117 | DOWN. | |
| 1-1(|) UNT35 | No Huddle-Shotgun #5 A.Adeyi rush middle for 8 yards gain to the UNT43 (#1 K.Ray). | |
| | | (01:10) Timeout by UNT. | |
| 2-2 | | No Huddle-Shotgun #5 A.Adeyi rush middle for 32 yards gain to the TLS25, out of bounds at TLS25, 1ST DOWN. | R8 |
| 1-1(|) TLS25 | No Huddle-Shotgun #4 C.Rogers pass complete deep left to #22 L.Sides for 25 yards to the TLS00 TOUCHDOWN, clock 00:57, 1ST DOWN. | P9 |
| | TLS03 | #99 N.Rauschenberg kick attempt good (H: #41 S.Evans, LS: #47 J.Hadley). | |
| | | North Texas 21, Tulsa 21. | |
| | | 5 plays, 90 yards, 00:36 | |
| | | #99 N.Rauschenberg kickoff 65 yards to the TLS00, Touchback. | |
| - | | tarts at 00:57 | |
| | | No Huddle-Shotgun #3 B.Jackson rush middle for 8 yards gain to the TLS33 (#11 P.Smith). | P13 |
| 2-2 | 11233 | No Huddle-Shotgun #11 K.Francis pass complete short left to #13 M.Jones for 8 yards to the TLS41 (#11 P.Smith), 1ST DOWN. | P13 |
| | | (00:36) Timeout by TLS. | D 4.4 |
| 1-10 |) TLS41 | No Huddle-Shotgun #11 K.Francis pass complete short right to #18 K.Benjamin for 12 yards to the UNT47 (#5 R.Texada), 1ST DOWN. | P14 |
| | | No Huddle-Shotgun #11 K.Francis pass incomplete deep right to #15 C.Chester broken up by #13 B.Nelson II. | |
| 2-10 |) UNT47 | No Huddle-Shotgun #11 K.Francis rush middle for 0 yards to the UNT47, End Of Play. | |
| 0.4 | | (00:21) Timeout by TLS. | |
| 3-10 | UN14/ | No Huddle-Shotgun #11 K.Francis pass incomplete deep left to #18 K.Benjamin. | |

4-10 UNT47 #29 A.Davies punt 30 yards to the UNT17 fair catch by #2 R.Burns at UNT17. *6 plays, 28 yards, 00:48*

North Texas drive starts at 00:09

1-10 UNT17 No Huddle-Shotgun #5 A.Adeyi rush middle for 6 yards gain to the UNT23 (#40 M.Kulkin). 1 plays, 6 yards, 00:09

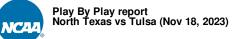
| | | Time | | 1st D | owns | | Conve | ersions | | | |
|-------------|-------|-------|---|-------|------|---|-------|---------|---------|-----------|-----------|
| Summary | Score | Poss | R | Р | Х | Т | 3rd | 4td | Rushing | Passing | Penalties |
| North Texas | 14 | 07:52 | 3 | 3 | 0 | 6 | 2-6 | 1-2 | 12-120 | 6-14-0-93 | 3-35 |
| Tulsa | 14 | 07:08 | 2 | 5 | 0 | 7 | 2-6 | 0-0 | 13-72 | 5-12-0-78 | 0-0 |





| SECOND QUARTER | | | | | | | | | | UNT | | | | TLS | | |
|-------------------------|----------|---------|------------|---------|----------|--------|------------|--------|-----------------------|--------|------|-------|-----|--------|----------|-------|
| Score | | | | | | | | | | 14 | | | | 14 | | |
| FIRST DOWNS | | | | | | | | | | 6 | | | | 7 | | |
| RUSHES-YARDS (NET | F) | | | | | | | | | 12-120 | | | | 13-72 | 2 | |
| PASSING YDS (NET) | | | | | | | | | | 93 | | | | 78 | | |
| Passes Cmp-Att-Int | | | | | | | | | | 6-14-0 | | | | 5-12-0 |) | |
| TOTAL OFFENSE PLA | AYS-YA | RDS | | | | | | | | 26-213 | | | | 25-15 | 0 | |
| Fumble Returns-Yards | | | | | | | | | | 0-0 | | | | 0-0 | | |
| Punt Returns-Yards | | | | | | | | | | 0-0 | | | | 0-0 | | |
| Kickoff Returns-Yards | | | | | | | | | | 2-34 | | | | 0-0 | | |
| Interception Returns-Ya | ards | | | | | | | | | 0-0 | | | | 0-0 | | |
| Punts (Number-Avg) | | | | | | | | | | 1-46.0 | | | | 3-31.3 | 3 | |
| Fumbles-Lost | | | | | | | | | | 1-1 | | | | 0-0 | | |
| Penalties-Yards | | | | | | | | | | 3-35 | | | | 0-0 | | |
| Possession Time | | | | | | | | | | 07:52 | | | | 07:08 | 3 | |
| Third-Down Conversion | s | | | | | | | | | 2 of 6 | | | | 2 of 6 | 6 | |
| Fourth-Down Conversio | ns | | | | | | | | | 1 of 2 | | | | 0 of 0 | | |
| Red-Zone Scores-Chan | ces | | | | | | | | | 0-0 | | | | 1-1 | | |
| | N | ORTH | TEXAS | | | | | | | | TUL | SA | | | | |
| Rushing | No. | Gain | Loss | Net | TD | Lg | Avg | | Rushing | No. | Gain | Loss | Net | TD | Lg | Avg |
| Ayo Adeyi | 5 | 72 | 0 | 72 | 0 | 32 | 14.4 | | Anthony Watkins | 6 | 53 | 4 | 49 | 1 | 36 | 8.2 |
| Chandler Rogers | 5 | 57 | 10 | 47 | 1 | 41 | 9.4 | | Bill Jackson | 5 | 15 | 0 | 15 | 0 | 8 | 3.0 |
| Oscar Adaway III | 2 | 2 | 1 | 1 | 0 | 2 | 0.5 | | Kamdyn Benjamin | 1 | 8 | 0 | 8 | 0 | 8 | 8.0 |
| , | | | | | | | | | Kirk Francis | 1 | 0 | 0 | 0 | 0 | 0 | 0.0 |
| Passing | C-A | -1 | Yds | TD | Long | | Sack | | Passing | C-A-I | | Yds | TD | Long | <u> </u> | |
| Chandler Rogers | 6-14 | -0 | 93 | 1 | 32 | | 2 | | Kirk Francis | 5-12 | -0 | 78 | 1 | 37 | | 0 |
| Receiving | TAR | No. | Yards | YA | C I | D | Long | | Receiving | TAR | No. | Yards | YA | AC . | TD | Long |
| Blair Conwright | 3 | 1 | 32 | 9 | | 0 | 32 | | Carl Chester | 5 | 2 | 51 | (|) | 1 | 37 |
| Landon Sides | 1 | 1 | 25 | 0 | | 1 | 25 | | Kamdyn Benjamin | 5 | 2 | 19 | (|) | 0 | 12 |
| Damon Ward | 1 | 1 | 18 | 7 | | 0 | 18 | | Malachai Jones | 2 | 1 | 8 | - | 1 | 0 | 8 |
| Oscar Adaway III | 1 | 1 | 10 | 9 | | 0 | 10 | | | | | | | | | |
| Punting | No. | Yds | Avg | Lon | <u> </u> | n20 | ТВ | | Punting | No. | Yds | Avg | Loi | ng | In20 | ТВ |
| Sawyer Evans | 1 | 46 | 46.0 | 46 | | 0 | 0 | | Angus Davies | 3 | 94 | 31.3 | 39 | 9 | 1 | 0 |
| Punt Returns | No. | | Yards | Т | D | L | ong | | Punt Returns | No. | | Yards | | TD | L | ong |
| Kick Returns | No. | | Yards | Т | D | L | ong | | Kick Returns | No. | | Yards | | TD | L | ong |
| Kaylon Horton | 2 | | 34 | | 0 | | 25 | | | | | | | | | |
| Tackles | UA- | Α | Total | S | Sacks | | TFL | | Tackles | UA- | A | Total | : | Sacks | | TFL |
| Patrick Smith | 4-(|) | 4 | | 0.0 | | 0.0 | | Kendarin Ray | 3-3 | 3 | 6 | | 0.0 | | 0.0 |
| Mazin Richards | 2-1 | l | 3 | | 0.0 | | 1.0 | | Mitchell Kulkin | 1-2 | 2 | 3 | | 0.5 | | 0.5 |
| Fatafehi Vailea | 2-0 |) | 2 | | 0.0 | | 0.0 | | Ben Kopenski | 2-(|) | 2 | | 1.0 | | 2.0 |
| Jordan Brown | 1-1 | | 2 | | 0.0 | | 0.0 | | Julien Simon | 0-2 | 2 | 2 | | 0.0 | | 0.0 |
| Qtr Time Scoring P | lay | | | | | | | | | | | | | | | V-H |
| 2nd 10:46 UNT - #4 C | C.Rogers | s 41 yd | rush (#99 | N.Raus | schenb | erg k | ick), 4-41 | , 00:2 | 22 | | | | | | | 7-0 |
| 2nd 06:39 TLS - #23 | A.Watki | ns 36 y | yd rush (# | 91 C.Me | eyer ki | ck), 2 | -43, 00:26 | 6 | | | | | | | | 7-7 |
| 2nd 01:38 TLS - #15 | | | | | • | , | | | ck), 7-69, 02:39 | | | | | | | 7-14 |
| | | | | "40 5 | | | | anha | | | | | | | | |
| 2nd 00:57 UNT - #22 | L.Sides | 25 yd | pass from | #4 C.F | logers | (#99 | N.Rauscr | enpe | rg KICK), 5-90, 00:36 | | | | | | | 14-14 |



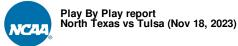


3rd Quarter

| | | 3rd Quarter | |
|-------------|----------------|--|---------------------|
| N | . . | (15:00) #18 M.Slaba kickoff 60 yards to the UNT05 #1 K.Horton return 15 yards to the UNT20 (#23 C.Peters). | |
| | | drive starts at 14:54 (14:53) No Huddle-Shotgun #5 A.Adeyi rush right for 7 yards gain to the UNT27 (#9 K.Williams). | |
| | | (14:26) No Huddle-Shotgun #4 C.Rogers pass complete short right to #7 T.Cleveland for 2 yards to the UNT29 (#1 K.Ray). | |
| 3-1 | UNT29 | (14:07) No Huddle-Shotgun #5 A.Adeyi rush left for 8 yards gain to the UNT37 (#4 T.Carlisle; #25 J.Oliver), 1ST DOWN. | R10 |
| | | (13:32) No Huddle-Shotgun #4 C.Rogers pass complete short right to #2 R.Burns for 4 yards to the UNT41 (#0 B.Kopenski). | B <i>i i</i> |
| 2-6 | UNI41 | (13:15) No Huddle-Shotgun #4 C.Rogers pass complete deep right to #15 J.Smart for 59 yards to the TLS00 TOUCHDOWN, clock 13:08, 1ST DOWN. | P11 |
| | TI S03 | #99 N.Rauschenberg kick attempt good (H: #41 S.Evans, LS: #47 J.Hadley). | |
| | 12000 | North Texas 28, Tulsa 21. | |
| | | 5 plays, 80 yards, 01:46 | |
| Tulor | - drive - | (13:08) #99 N.Rauschenberg kickoff 65 yards to the TLS00, Touchback. | |
| | | tarts at 13:08 (13:07) No Huddle-Shotgun #23 A.Watkins rush middle for 12 yards gain to the TLS37 (#7 N.Nakwaasah), out of bounds, | R15 |
| 1-10 | 16020 | 1ST DOWN. | 1115 |
| 1-10 | TLS37 | | |
| 4 00 | TI 007 | Holding (#50 G.Cantu) 10 yards from TLS37 to TLS27. NO PLAY. | |
| | TLS27 TLS30 | (12:02) No Huddle-Shotgun #3 B.Jackson rush left for 3 yards gain to the TLS30 (#11 P.Smith). (12:02) No Huddle-Shotgun #11 K.Francis pass incomplete deep left to #18 K.Benjamin PENALTY UNT Pass Interference | X16 |
| 2-17 | 12000 | (#5 R.Texada) 15 yards from TLS30 to TLS45, 1ST DOWN. NO PLAY. | XIU |
| | TLS45 | (11:03) No Huddle-Shotgun #3 B.Jackson rush right for 3 yards loss to the TLS42 (#32 E.Wesloski). | |
| 2-13 | TLS42 | | |
| 3-5 | TLS50 | E.Jackson), out of bounds. (10:54) No Huddle-Shotgun #11 K.Francis pass incomplete deep left to #18 K.Benjamin. | |
| | | (10:54) #29 A.Davies punt 41 yards to the UNT09 fair catch by #2 R.Burns at UNT09 PENALTY TLS Illegal Formation 5 | |
| | 12000 | yards from UNT09 to UNT14. | |
| | . . | 5 plays, 25 yards, 02:14 | |
| | | drive starts at 10:54 (10:50) No Huddle-Shotgun #27 O.Adaway III rush middle for 5 yards gain to the UNT19 (#25 J.Oliver; #39 D.Hodge). | |
| | | (10:33) No Huddle-Shotgun #27 O.Adaway in rush middle for 4 yards gain to the UNT23 (#8 C.Smith). | |
| | | (10:06) No Huddle-Shotgun #27 O.Adaway III rush middle for 77 yards gain to the TLS00 TOUCHDOWN, clock 09:56, 1ST | R12 |
| | | DOWN. | |
| - | TLS03 | #99 N.Rauschenberg kick attempt good (H: #41 S.Evans, LS: #47 J.Hadley). North Texas 35, Tulsa 21. | |
| | | 3 plays, 86 yards, 00:58 | |
| | | (09:56) #99 N.Rauschenberg kickoff 65 yards to the TLS00, Touchback. | |
| | | tarts at 09:56 | |
| | TLS25 TLS28 | | |
| | TLS28 | (09:36) No Huddle-Shotgun #11 K.Francis pass incomplete short right to #5 B.Presley. (09:31) No Huddle-Shotgun #11 K.Francis pass complete short left to #18 K.Benjamin for 10 yards to the TLS38 (#5 | P17 |
| 07 | TLOLO | R.Texada), 1ST DOWN. | 1 17 |
| | TLS38 | (09:07) No Huddle-Shotgun #11 K.Francis pass incomplete short right QB hurried by #19 J.Brown. | |
| 2-10 | TLS38 | (08:54) No Huddle-Shotgun #23 A.Watkins rush middle for 3 yards gain to the TLS41 (#0 P.Hill; #11 P.Smith). | |
| | TLS41 TLS41 | (08:22) No Huddle-Shotgun #11 K.Francis pass incomplete deep left to #18 K.Benjamin. (08:18) #29 A.Davies punt 38 yards to the UNT21 fair catch by #2 R.Burns at UNT21. | |
| | 12011 | 6 plays, 16 yards, 01:45 | |
| | | drive starts at 08:11 | |
| 1-10 | UN121 | (08:11) No Huddle-Shotgun #4 C.Rogers pass complete short middle to #22 L.Sides for 6 yards to the UNT27 (#9 | |
| 2-4 | UNT27 | K.Williams). (07:39) No Huddle-Shotgun #4 C.Rogers rush middle for 13 yards gain to the UNT40 (#1 K.Ray), 1ST DOWN. | R13 |
| | UNT40 | (07:13) No Huddle-Shotgun #5 A.Adeyi rush middle for 1 yard gain to the UNT41 (#0 B.Kopenski). | |
| | UNT41 | (06:55) No Huddle-Shotgun #4 C.Rogers pass incomplete deep right to #9 J.Maclin. | |
| 3-9 | UNT41 | (06:49) No Huddle-Shotgun #4 C.Rogers pass complete short right to #2 R.Burns for 14 yards to the TLS45, out of bounds | P14 |
| 1-10 | TLS45 | at TLS45, 1ST DOWN. (06:31) No Huddle-Shotgun #4 C.Rogers pass complete short right to #7 T.Cleveland for 8 yards to the TLS37 (#11 | |
| 1 10 | 12010 | D.Jones), out of bounds. | |
| 2-2 | TLS37 | (05:56) No Huddle-Shotgun #5 A.Adeyi rush left for 2 yards gain to the TLS35 fumbled by #5 A.Adeyi at TLS37 recovered | R15 |
| 1 10 | | by UNT #5 A.Adeyi at TLS35, End Of Play, 1ST DOWN. | |
| | TLS35 TLS35 | (05:05) No Huddle-Shotgun #4 C.Rogers pass incomplete deep middle to #7 T.Cleveland. (04:58) No Huddle-Shotgun #4 C.Rogers sacked for loss of 7 yards to the TLS42 (#24 J.Simon). | |
| | TLS42 | (04:16) No Huddle-Shotgun #4 C.Rogers pass incomplete short right to #8 D.Ward. | |
| | TLS42 | (04:06) #41 S.Evans punt 35 yards to the TLS07 fair catch by #13 M.Jones at TLS07. | |
| Tulor | - drive - | 10 plays, 37 yards, 04:05 | |
| | TLS07 | tarts at 04:06 (04:05) No Huddle-Shotgun #23 A.Watkins rush middle for 4 yards gain to the TLS11 (#15 C.Kropp; #5 R.Texada). | |
| 2-6 | TLS11 | (03:45) No Huddle-Shotgun #11 K.Francis pass incomplete short right to #18 K.Benjamin. | |
| 3-6 | TLS11 | (03:42) No Huddle-Shotgun #11 K.Francis pass complete short left to #18 K.Benjamin for 16 yards to the TLS27, out of | P18 |
| | TI 007 | bounds at TLS27, 1ST DOWN. | |
| 1-10 2-6 | TLS27 TLS31 | (03:23) No Huddle-Shotgun #23 A.Watkins rush left for 4 yards gain to the TLS31 (#0 P.Hill), out of bounds. (03:09) No Huddle-Shotgun #11 K.Francis rush left for 2 yards loss to the TLS29 (#7 N.Nakwaasah). | |
| | TLS31 | (02:33) No Huddle-Shotgun #11 K.Francis sacked for loss of 9 yards to the TLS29 (#14 M.Richards). | |
| | TLS20 | (01:57) #29 A.Davies punt 54 yards to the UNT26 fair catch by #2 R.Burns at UNT26. | |
| New | Tower | 6 plays, 13 yards, 02:16 | |
| INUTIT | I ICAdS | drive starts at 01:50 | |

North Texas drive starts at 01:50

POWERED BY genius sports



1-10 UNT26 (01:49) No Huddle-Shotgun #27 O.Adaway III rush middle for 9 yards gain to the UNT35 (#39 D.Hodge).

2-1 UNT35 (01:21) No Huddle-Shotgun #4 C.Rogers pass complete short middle to #8 D.Ward for 13 yards to the UNT48 (#11 P16 D.Jones), 1ST DOWN.

1-10 UNT48 (00:47) No Huddle-Shotgun #4 C.Rogers pass complete short left to #9 J.Maclin for 12 yards to the TLS40 (#41 D.Hopkins), P17 1ST DOWN.

| | | Time | | 1st D | owns | | Conve | ersions | | | |
|-------------|-------|-------|---|-------|------|---|-------|---------|---------|------------|-----------|
| Summary | Score | Poss | R | Р | Х | Т | 3rd | 4td | Rushing | Passing | Penalties |
| North Texas | 14 | 08:45 | 4 | 4 | 0 | 8 | 3-4 | 0-0 | 10-119 | 8-11-0-118 | 1-15 |
| Tulsa | 0 | 06:15 | 1 | 2 | 1 | 4 | 2-5 | 0-0 | 9-15 | 3-8-0-34 | 2-15 |





14-0

| THIRD QUARTER | | | | | | | | | UNT | | | | TLS | ; |
|--|--|------------------|---|------------------|--|----------------|---|---|---------------------------------------|-------------------|---|-----------|--------------------------------------|-------------|
| Score | | | | | | | | | 14 | | | | 0 | |
| FIRST DOWNS | | | | | | | | | 8 | | | | 4 | |
| RUSHES-YARDS (NE | T) | | | | | | | | 10-119 | | | | 9-15 | 5 |
| PASSING YDS (NET) | | | | | | | | | 118 | | | | 34 | |
| Passes Cmp-Att-Int | | | | | | | | | 8-11-0 | | | | 3-8-0 |) |
| TOTAL OFFENSE PL | AYS-YA | RDS | | | | | | | 21-237 | | | | 17-49 | 9 |
| Fumble Returns-Yards | | | | | | | | | 0-0 | | | | 0-0 | |
| Punt Returns-Yards | | | | | | | | | 0-0 | | | | 0-0 | |
| Kickoff Returns-Yards | | | | | | | | | 1-15 | | | | 0-0 | |
| Interception Returns-Y | ards | | | | | | | | 0-0 | | | | 0-0 | |
| Punts (Number-Avg) | | | | | | | | | 1-35.0 | | | | 3-44. | 3 |
| Fumbles-Lost | | | | | | | | | 1-0 | | | | 0-0 | |
| Penalties-Yards | | | | | | | | | 1-15 | | | | 2-15 | 5 |
| Possession Time | | | | | | | | | 08:45 | | | | 06:1 | 5 |
| Third-Down Conversior | ns | | | | | | | | 3 of 4 | | | | 2 of \$ | 5 |
| Fourth-Down Conversion | ons | | | | | | | | 0 of 0 | | | | 0 of (| 0 |
| Red-Zone Scores-Char | nces | | | | | | | | 0-1 | | | | 0-0 | |
| | NC | RTH | TEXAS | | | | | | | TUL | SA | | | |
| Rushing | No. | Gain | Loss | Net | TD | Lg | Avg | Rushing | No. | Gain | Loss | Net | TD | Lg |
| Oscar Adaway III | 3 | 91 | 0 | 91 | 1 | 77 | 30.3 | Anthony Watkins | 5 | 26 | 0 | 26 | 0 | 12 |
| Ayo Adeyi | 4 | 18 | 0 | 18 | 0 | 8 | 4.5 | Bill Jackson | 2 | 3 | 3 | 0 | 0 | 3 |
| Chandler Rogers | 3 | 17 | 7 | 10 | 0 | 13 | 3.3 | Kirk Francis | 2 | 0 | 11 | -11 | 0 | 0 |
| Passing | C-A- | 1 | Yds | TD | Long | | Sack | Passing | C-A-I | Y | ′ds 1 | D | Long | g |
| Chandler Rogers | 8-11- | С | 118 | 1 | 59 | | 1 | Kirk Francis | 3-8-0 | : | 34 | 0 | 16 | |
| Receiving | TAR | No. | Yards | YA | С ТІ | D | Long | Receiving | TAR | No. | Yards | Y/ | AC | TD |
| Roderic Burns | 2 | 2 | 18 | 1 | 1 0 |) | 14 | Kamdyn Benjamin | 5 | 2 | 26 | 1 | 1 | 0 |
| Trey Cleveland | 3 | 2 | 10 | 5 | 5 0 |) | 8 | Nick Rempert | 1 | 1 | 8 | (| C | 0 |
| Jordan Smart | 1 | 1 | 59 | 3 | 51 | | 59 | Braylin Presley | 1 | 0 | 0 | (| C | 0 |
| oordar oman | | | | | | | 10 | | | | | | | |
| | 2 | 1 | 13 | 3 | 3 0 | | 13 | | | | | | | |
| Damon Ward | 2 No. | 1 Yds | 13 Avg | 3 Lor | | n20 | 13 TB | Punting | No. | Yds | Avg | Lor | ng | In20 |
| Damon Ward Punting | | | | | ng Ir | | | Punting Angus Davies | No. 3 | Yds 133 | Avg 44.3 | Lor 54 | - | In20 |
| Damon Ward Punting | No. | Yds | Avg | Lor 35 | ng Ir | 1 20 | тв | | | | - | 54 | - | |
| Damon Ward Punting Sawyer Evans | No. 1 | Yds | Avg 35.0 | Lor 35 | ng Ir | 1 1 Lo | TB 0 | Angus Davies | 3 | | 44.3 | 54 | 4 | 1 |
| Damon Ward Punting Sawyer Evans Punt Returns Kick Returns | No. 1 No. | Yds | Avg 35.0 Yards | Lor 35 - | ng Ir 5 TD | n20 1 Lo | TB 0 ong ong 0 5 | Angus Davies Punt Returns | 3 No. | | 44.3 Yards | 54 | 4 TD | 1 |
| Damon Ward Punting Sawyer Evans Punt Returns Kick Returns Kaylon Horton | No. 1 No. No. | Yds 35 | Avg 35.0 Yards Yards | Lor 35 - | ng Ir 5 TD TD | n20 1 Lo | TB 0 ong ong | Angus Davies Punt Returns | 3 No. | 133 | 44.3 Yards | 54 | 4 TD | 1 |
| Damon Ward Punting Sawyer Evans Punt Returns Kick Returns Kaylon Horton Tackles | No. 1 No. No. 1 | Yds 35 | Avg 35.0 Yards Yards 15 | Lor 35 - | ng Ir 5 TD 0 Sacks 0.0 | n20 1 Lo | TB 0 ong ong 0 5 | Angus Davies Punt Returns Kick Returns Tackles Ben Kopenski | 3 No. No. | 133 A | 44.3 Yards Yards | 54 | 4 TD TD | 1 |
| Damon Ward Punting Sawyer Evans Punt Returns Kick Returns Kaylon Horton Tackles Phil Hill Nick Nakwaasah | No. 1 No. No. 1 UA-/ | Yds 35 A | Avg 35.0 Yards 15 Total | Lor 35 - | ng Ir 5 TD TD 0 Sacks | n20 1 Lo | TB 0 0 0 0 0 0 0 0 0 0 0 0 0 0 0 0 0 0 0 | Angus Davies Punt Returns Kick Returns Tackles | 3 No. No. UA-/ | 133 A | 44.3 Yards Yards Total | 54 | 4 TD TD Sacks | 1 |
| Damon Ward Punting Sawyer Evans Punt Returns Kick Returns Kaylon Horton Tackles Phil Hill Nick Nakwaasah | No. 1 No. 1 UA-J 2-1 | Yds 35 A | Avg 35.0 Yards 15 Total 3 | Lor 35 - | ng Ir 5 TD 0 Sacks 0.0 | n20 1 Lo | TB 0 0 0 0 0 0 5 5 5 7 FL 0.0 | Angus Davies Punt Returns Kick Returns Tackles Ben Kopenski | 3 No. No. UA-/ 2-0 | 133 A | 44.3 Yards Yards Total 2 | 54 | 4 TD TD Sacks 0.0 | 1 |
| Damon Ward Punting Sawyer Evans Punt Returns | No. 1 No. 1 UA-J 2-1 2-0 | Yds 35 A | Avg 35.0 Yards Yards 15 Total 3 2 | Lor 35 - | ng Ir 5 TD 0 Sacks 0.0 0.0 | n20 1 Lo | TB 0 0 0 0 0 0 5 TFL 0.0 1.0 | Angus Davies Punt Returns Kick Returns Tackles Ben Kopenski Dayne Hodge | 3 No. No. UA-/ 2-0 1-1 | 133 A | 44.3 Yards Yards Total 2 2 | 54 | 4 TD TD Sacks 0.0 0.0 | 1 |

3rd 09:56 UNT - #27 O.Adaway III 77 yd rush (#99 N.Rauschenberg kick), 3-86, 00:58





| | | 4th Quarter | |
|--------------|----------------------------------|--|-----|
| 1-10 | TLS40 | (14:59) No Huddle-Shotgun #27 O.Adaway III rush right for 11 yards gain to the TLS29 (#0 B.Kopenski; #1 K.Ray), 1ST DOWN. | R18 |
| 1-10 | TLS29 | (14:37) No Huddle-Shotgun #4 C.Rogers pass complete short right to #27 O.Adaway III for 14 yards to the TLS15 (#39 D.Hodge), 1ST DOWN. | P19 |
| | TLS15 TLS15 | (13:59) No Huddle-Shotgun #4 C.Rogers rush middle for 0 yards to the TLS15 (#1 K.Ray). (13:29) No Huddle-Shotgun #4 C.Rogers sacked for loss of 6 yards to the TLS21 (#0 B.Kopenski), fumble by #4 C.Rogers recovered by TLS #40 M.Kulkin at TLS21, End Of Play. 7 plays, 53 yards, 03:26 | |
| Tulsa | a drive s | tarts at 13:24 | |
| 1-10 | TLS21 | (13:23) No Huddle-Shotgun #3 B.Jackson rush right for 4 yards gain to the TLS25 (#11 P.Smith). (12:57) No Huddle-Shotgun #11 K.Francis pass intercepted by #1 L.Wilson at UNT27, End Of Play. 2 plays, 4 yards, 00:34 | |
| | | drive starts at 12:50 | |
| 2-4 | UNT33 UNT38 UNT42 UNT43 | (12:49) No Huddle-Shotgun #5 A.Adeyi rush middle for 6 yards gain to the UNT33 (#1 K.Ray; #9 K.Williams). (12:22) No Huddle-Shotgun #5 A.Adeyi rush middle for 5 yards gain to the UNT38 (#1 K.Ray), 1ST DOWN. (11:51) No Huddle-Shotgun #5 A.Adeyi rush middle for 4 yards gain to the UNT42 (#8 C.Smith; #97 B.Reese). (11:11) No Huddle-Shotgun #27 O.Adaway III rush right for 1 yard gain to the UNT43 (#8 C.Smith; #9 K.Williams). (10:30) No Huddle-Shotgun #27 O.Adaway III rush left for 3 yards gain to the UNT46 (#25 J.Oliver). (09:46) #41 S.Evans punt 53 yards to the TLS01. | R20 |
| Tule | - drive e | 5 plays, 19 yards, 03:12 | |
| | | t arts at 09:38 (09:37) No Huddle-Shotgun #23 A.Watkins rush middle for 2 yards gain to the TLS03 (#15 C.Kropp). | |
| 2-8 3-3 | TLS03 TLS08 | (08:57) No Huddle-Shotgun #23 A.Watkins rush middle for 5 yards gain to the TLS08 (#10 R.Brown; #95 K.Rausaw). (08:16) No Huddle-Shotgun #11 K.Francis pass complete short right to #18 K.Benjamin for 13 yards to the TLS21 (#1 | P19 |
| 1-10 | TLS21 | L.Wilson; #32 E.Wesloski), 1ST DOWN. (07:41) No Huddle-Shotgun #11 K.Francis pass complete short right to #13 M.Jones for 16 yards to the TLS37 (#8 J.Davis), 1ST DOWN. | P20 |
| 2-10 1-10 | | (07:19) No Huddle-Shotgun #11 K.Francis pass incomplete short right to #15 C.Chester broken up by #5 R.Texada. (07:16) No Huddle-Shotgun #3 B.Jackson rush middle for 38 yards gain to the UNT25 (#18 D.Morris), 1ST DOWN. (06:37) No Huddle-Shotgun #3 B.Jackson rush left for 2 yards gain to the UNT23 (#51 F.Vailea). | R21 |
| 2-8 3-8 | UNT23 UNT23 | (06:00) Shotgun #11 K.Francis pass incomplete deep right to #15 C.Chester broken up by #13 B.Nelson II. (05:54) Shotgun #11 K.Francis pass complete short right to #15 C.Chester for 16 yards to the UNT07 (#1 L.Wilson; #32 E.Wesloski), 1ST DOWN. | P22 |
| 1-G | UNT07 | (05:17) No Huddle-Shotgun #11 K.Francis pass complete short left to #18 K.Benjamin for 7 yards to the UNT00 TOUCHDOWN, clock 05:14. | |
| | UNT03 | #91 C.Meyer kick attempt good (H: #9 S.Kittleman, LS: #85 A.Ortega). | |
| | | North Texas 35, Tulsa 28. | |
| North | Taxaa | <i>10 plays, 99 yards, 04:24</i> (05:14) #18 M.Slaba kickoff 65 yards to the UNT00, Touchback. | |
| | | drive starts at 05:14 (05:13) No Huddle-Shotgun #5 A.Adeyi rush middle for 1 yard gain to the UNT26 (#24 J.Simon; #40 M.Kulkin). | |
| 2-9 | | (04:27) No Huddle-Shotgun #4 C.Rogers pass complete short right to #0 B.Conwright for 8 yards to the UNT34 (#39 D.Hodge). | |
| 3-1 1-10 | | (03:47) No Huddle-Shotgun #27 O.Adaway III rush middle for 4 yards gain to the UNT38 (#25 J.Oliver), 1ST DOWN. (03:09) No Huddle-Shotgun #27 O.Adaway III rush middle for 3 yards gain to the UNT41 (#39 D.Hodge; #40 M.Kulkin). (03:02) Timeout by TLS. | R21 |
| 2-7 | UNT41 | | |
| 3-5 | | (02:55) No Huddle-Shotgun #4 C.Rogers rush middle for 4 yards gain to the UNT47 (#40 M.Kulkin; #99 E.Rogers). (02:50) Timeout by TLS. | _ |
| 4-1 | | (02:49) No Huddle-Shotgun #27 O.Adaway III rush middle for 3 yards gain to the UNT50 (#39 D.Hodge; #32 V.Malone), 1ST DOWN. | R22 |
| 1-10 2-7 | UNT50 TLS47 | (02:05) No Huddle-Shotgun #27 O.Adaway III rush middle for 3 yards gain to the TLS47 (#1 K.Ray). (01:22) No Huddle-Shotgun #27 O.Adaway III rush middle for 4 yards gain to the TLS43 (#1 K.Ray). (00:37) Timeout by UNT. | |
| 3-3 | TLS43 | Kneel down by North Texas at TLS47 for loss of 4 yards. | |

| 10 plays, 28 yards, 05:14 | |
|---------------------------|--|
| | |

| | | Time | | 1st D | owns | | Conve | ersions | | | |
|-------------|-------|-------|---|-------|------|---|-------|---------|---------|----------|-----------|
| Summary | Score | Poss | R | Р | Х | Т | 3rd | 4td | Rushing | Passing | Penalties |
| North Texas | 0 | 10:02 | 4 | 1 | 0 | 5 | 1-4 | 1-1 | 17-44 | 2-2-0-22 | 0-0 |
| Tulsa | 7 | 04:58 | 1 | 3 | 0 | 4 | 2-2 | 0-0 | 5-51 | 4-7-1-52 | 0-0 |





| FOURTH QUARTER | | | | | | | | | UNT | | | | TLS | | |
|------------------------|---------|------------------|-------|-----|-------|------|------|-----------------|--------|------|-------|-----|--------|------|------|
| Score | | | | | | | | | 0 | | | | 7 | | |
| FIRST DOWNS | | | | | | | | | 5 | | | | 4 | | |
| RUSHES-YARDS (NE | T) | | | | | | | | 17-44 | | | | 5-51 | | |
| PASSING YDS (NET) | | | | | | | | | 22 | | | | 52 | | |
| Passes Cmp-Att-Int | | | | | | | | | 2-2-0 | | | | 4-7-1 | | |
| TOTAL OFFENSE PL | AYS-YAF | DS | | | | | | | 19-66 | | | | 12-10 | 3 | |
| Fumble Returns-Yards | | | | | | | | | 0-0 | | | | 0-0 | | |
| Punt Returns-Yards | | | | | | | | | 0-0 | | | | 0-0 | | |
| Kickoff Returns-Yards | | | | | | | | | 0-0 | | | | 0-0 | | |
| Interception Returns-Y | ards | | | | | | | | 1-0 | | | | 0-0 | | |
| Punts (Number-Avg) | | | | | | | | | 1-53.0 | | | | 0-0.0 |) | |
| Fumbles-Lost | | | | | | | | | 1-1 | | | | 0-0 | | |
| Penalties-Yards | | | | | | | | | 0-0 | | | | 0-0 | | |
| Possession Time | | | | | | | | | 10:02 | | | | 04:58 | 3 | |
| Third-Down Conversion | าร | | | | | | | | 1 of 4 | | | | 2 of 2 | 2 | |
| Fourth-Down Conversion | ons | | | | | | | | 1 of 1 | | | | 0 of (| C | |
| Red-Zone Scores-Cha | nces | | | | | | | | 0-0 | | | | 1-1 | | |
| | NO | RTH ⁻ | TEXAS | | | | | | TULSA | | | | | | |
| Rushing | No. | Gain | Loss | Net | TD | Lg | Avg | Rushing | No. | Gain | Loss | Net | TD | Lg | Avg |
| Oscar Adaway III | 9 | 34 | 0 | 34 | 0 | 11 | 3.8 | Bill Jackson | 3 | 44 | 0 | 44 | 0 | 38 | 14.7 |
| Ayo Adeyi | 4 | 16 | 0 | 16 | 0 | 6 | 4.0 | Anthony Watkins | 2 | 7 | 0 | 7 | 0 | 5 | 3.5 |
| Chandler Rogers | 3 | 4 | 6 | -2 | 0 | 4 | -0.7 | | | | | | | | |
| TEAM | 1 | 0 | 4 | -4 | 0 | 0 | -4.0 | | | | | | | | |
| Passing | C-A-I | Y | ds | TD | Long | g | Sack | Passing | C-A-I | Y | ds T | D | Long | 3 | Sack |
| Chandler Rogers | 2-2-0 | 2 | 22 | 0 | 14 | | 1 | Kirk Francis | 4-7-1 | Ę | 52 | 1 | 16 | | 0 |
| Receiving | TAR | No. | Yards | s Y | AC | TD | Long | Receiving | TAR | No. | Yards | YA | C | TD | Long |
| Oscar Adaway III | 1 | 1 | 14 | 1 | 6 | 0 | 14 | Kamdyn Benjamin | 2 | 2 | 20 | 6 | ; | 1 | 13 |
| Blair Conwright | 1 | 1 | 8 | ; | 3 | 0 | 8 | Carl Chester | 4 | 1 | 16 | ç |) | 0 | 16 |
| | | | | | | | | Malachai Jones | 1 | 1 | 16 | 1 | | 0 | 16 |
| Punting | No. | Yds | Avg | Lo | ng | In20 | ТВ | Punting | No. | Yds | Avg | Lor | g | In20 | тв |
| Sawyer Evans | 1 | 53 | 53.0 | 5 | 3 | 1 | 0 | | | | | | | | |
| Punt Returns | No. | | Yards | | TD | L | .ong | Punt Returns | No. | | Yards | - | ГD | L | ong |
| Kick Returns | No. | | Yards | | TD | L | .ong | Kick Returns | No. | | Yards | - | ΓD | L | ong |
| Tackles | UA-A | 1 | Total | | Sacks | ; | TFL | Tackles | UA- | 4 | Total | (| Sacks | | TFL |
| Ethan Wesloski | 0-2 | | 2 | | 0.0 | | 0.0 | Kendarin Ray | 4-2 | | 6 | | 0.0 | | 0.0 |
| Logan Wilson | 0-2 | | 2 | | 0.0 | | 0.0 | Dayne Hodge | 2-2 | | 4 | | 0.0 | | 0.0 |
| Carson Kropp | 1-0 | | 1 | | 0.0 | | 0.0 | Jaise Oliver | 2-1 | | 3 | | 0.0 | | 0.0 |
| Dorian Morris | 1-0 | | 1 | | 0.0 | | 0.0 | Mitchell Kulkin | 0-3 | | 3 | | 0.0 | | 0.0 |
| | | | | | | | | | | | | | | | |

